

SAW Components

Data Sheet B7840





SAW Components B7840
Low-Loss Filter 1575,42 MHz

Data Sheet

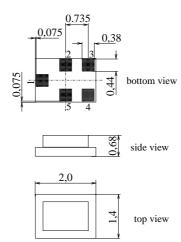
Features

- Low loss RF filter for GPS receivers
- Unbalanced to balanced operation
- Low amplitude ripple
- Impedance transformation from 50 Ω to 100 Ω
- Package for Surface Mounted Technology (SMT)

Terminals

Ni, gold-plated

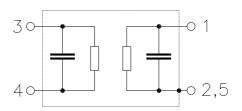
Chip Sized SAW Package



Dimensions 2,0x1,4 mm², approx. weight 0,007 g

Pin configuration

1 Input, unbalanced 3, 4 Output, balanced 2, 5 Case ground



Туре	Ordering code	Marking and Package	Packing	
		according to	according to	
B7840	B39162-B7840-C710	C61157-A7-A82	F61074-V8151-Z000	

Electrostatic Sensitive Device (ESD)

Maximum ratings

Operable temperature range	T	- 40/+ 85	°C	
Storage temperature range	$T_{\rm stg}$	- 40/+ 85	°C	
DC voltage	$V_{\rm DC}$	3	V	
Source power		10	dD.m	8241525, 17102500 MHz
source 50 Ω , load 100 Ω	P_{s}	5	dBm	elsewhere



SAW Components B7840

Low-Loss Filter 1575,42 MHz

Data Sheet

Characteristics

Operating temperature range: $T_{\rm A} = -30 \dots +85 \,^{\circ}{\rm C}$ Terminating source impedance: $Z_{\rm S} = 50 \,\Omega$ unbal. Terminating load impedance: $Z_{\rm L} = 100 \,\Omega$ bal.

		min.	typ.	max.	
Nominal frequency	f_{N}	_	1575,42	_	MHz
Maximum insertion attenuation	C/				
1574,42MHz 1576,42MHz*)	α_{max}		1,2	1,6	dB
1574,42MHz 1576,42 MHz			1,2	1,7	dB
1074,421/1112 1070,42 1/11/12			1,2	1,7	ub
Amplitude ripple in passband (p-p)	Δα				
1574,42MHz 1576,42 MHz		_	0,1	0,3	dB
Output phase balance $(\phi(S_{31})-\phi(S_{21})+180^{\circ})$					
1574,42MHz 1576,42 MHz		-10	6	10	•
Output amplitude balance (S_{31}/S_{21})		4.0			
1574,42MHz 1576,42 MHz		-1,0	0,2	1,0	dB
Return loss					
1574,421576,42 MHz		11,0	21		dB
VSWR		11,0	21		ub
1574,421576,42 MHz			1,2	1,8	
101 1, 12 107 0, 12 12			.,_	.,0	
Absolute attenuation					
100,0 MHz 960,0 MHz	α_{rel}	40	48	_	dB
960,0 MHz 1425,0 MHz		35	42	_	dB
1425,0 MHz 1475,0 MHz		30	42	_	dB
1475,0 MHz 1515,0 MHz		20	32	_	dB
1515,0 MHz 1525,0 MHz		17	27	_	dB
1625,0 MHz 1635,0 MHz		12	30	_	dB
1635,0 MHz 1675,0 MHz		20	30	_	dB
1675,0 MHz 1750,0 MHz		30	34	_	dB
1750,0 MHz 1805,0 MHz		35	44	_	dB
1805,0 MHz 1980,0 MHz		40	47	_	dB
1980,0 MHz 2400,0 MHz		35	39	_	dB
2400,0 MHz 3155,0 MHz		40	52	_	dB
3155,0 MHz 6000,0 MHz		35	44	_	dB

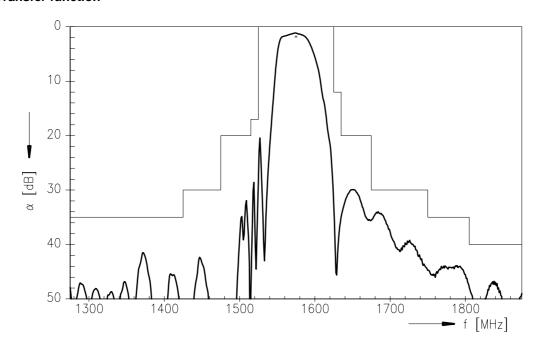
^{*)} T_A= +25 °C

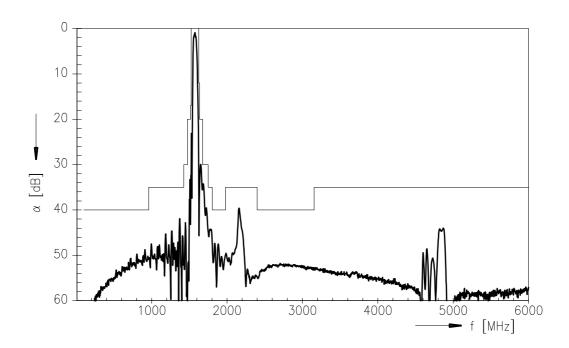


SAW Components B7840
Low-Loss Filter 1575,42 MHz

Data Sheet

Transfer function







SAW Components B7840

Low-Loss Filter 1575,42 MHz

Data Sheet

Published by EPCOS AG SAW MC WT, P.O. Box 80 17 09, 81617 Munich, GERMANY TEL ++49 89 636 09, FAX ++49 89 636 2 26 89

© EPCOS AG 2002. Reproduction, publication and dissemination of this brochure and the information contained therein without EPCOS' prior express consent is prohibited.

Purchase orders are subject to the General Conditions for the Supply of Products and Services of the Electrical and Electronics Industry recommended by the ZVEI (German Electrical and Electronic Manufacturers' Association), unless otherwise agreed.

This brochure replaces the previous edition.

For questions on technology, prices and delivery please contact the Sales Offices of EPCOS AG or the international Representatives.

Due to technical requirements components may contain dangerous substances. For information on the type in question please also contact one of our Sales Offices.