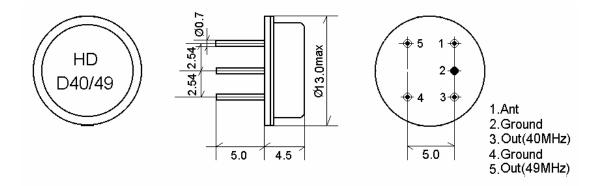
# 1. SCOPE

This specification shall cover the characteristics of SAW Duplexer used for the cordless phone.

# 2. Construction

2.1 Dimension and materials Type: D40/49



### 3. Characteristics

#### **Standard atmospheric conditions**

Unless otherwise specified, the standard rang of atmospheric conditions for making measurements and tests is as follows;

Ambient temperature	: 15 to 35
Relative humidity	: 25% to 85%
Air pressure	: 86kPa to 106kPa

#### **Operating temperature rang**

Operating temperature rang is the rang of ambient temperatures in which the filter can be

operated continuously.  $-10 \sim +50$ 

#### Storage temperature rang

Storage temperature rang is the rang of ambient temperatures at which the filter can be stored

without damage.

Conditions are as specified elsewhere in these specifications. -40  $\sim$  +70

#### **<u>Reference temperature</u>** +25

# 3.1 Maximum Rating

DC voltage	V <sub>DC</sub>	0	V	
Source power	Ps	15	dBm	

#### **3.2 Electrical Characteristics**

**Characteristics of channel 40:** 

Source imp	edance	Zs=5	0			
Load imped	lance	$Z_L=5$	0		$T_A = 1$	25
Iten	1	Freq	min	typ	max	
Nominal fro	equency	$f_N$	-	40.68	-	MHz
	rtion attenua 50~40.86M			3.5	4.5	dB
	20.00~	37.50MHz	30.0	35.0		dB
attenuation	49.70~	50.02MHz	40.0	47.0		dB
	50.02~	80.00MHz	30.0	35.0		dB
Temp	erature coeff	ficient		-72		ppm/k

#### **Characteristics of channel 49:**

Source impo	edance	Zs=5	0			
Load imped	lance	$Z_L=5$	0		$T_A = 2$	25
Iten	1	Freq	min	typ	max	
Nominal fr	equency	$f_N$	-	49.86	-	MHz
	rtion attenua 70~50.02M			3.5	4.5	dB
	20.00~	40.50MHz	30.0	35.0		dB
attenuation	40.50~	40.86MHz	40.0	47.0		dB
	53.50~	80.00MHz	30.0	35.0		dB
Temp	erature coeff	ficient		-72		ppm/k

#### **Isolation between 40 and 49:**

Source imp	bedance Zs=5	50			
Load imped	dance $Z_L=5$	50		$T_A = 2$	25
Item	Freq	min	typ	max	
ottonuction	40.50~40.86MHz	40.0	48.0		dB
attenuation	49.70~50.02MHz	38.0	44.0		dB

#### **3.3 Environmental Performance Characteristics**

Item Test condition	Allowable change of absolute Level at center frequency(dB)
High temperature test 70 16H,	< 1.0
Low temperature test -25 2H	< 1.0

# SHOULDER ELECTRONICS LIMITED

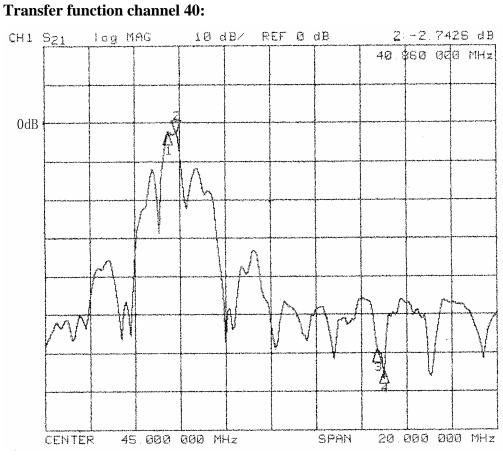
Humidity test	< 1.0
40 90-95% 100H	< 1.0
Thermal cycle	
-25 ==70 3cycle	< 1.0
30min. 5min. 30min.	
Solder temperature test	< 1.0
Sold temp.260 for 10 sec.	< 1.0
Soldering	More then 95% of total
Immerse the pins melt solder	area of the pins should
At 260 +5/-0 for 5 sec.	be covered with solder

# **3.4 Mechanical Test**

Item Test condition	Allowable change of absolute Level at center frequency(dB)
Vibration test Frequency 10~55Hz amplitude 1.5mm 3 directions 2 H each	<1.0
Drop test On maple plate frome 1 m high 3 times	<1.0
Lead pull test Pull with 1 kg force for 30 seconds	<1.0
Lead bend test 90° bending with 500g weigh 2 times	<1.0

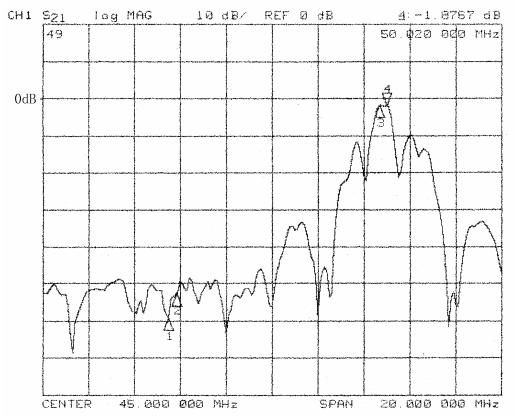
## **3.5 Voltage Discharge Test**

Item	Allowable change of absolute
Test condition	Level at center frequency(dB)
Surge test	
Between any two electrode	
50V 100pF 4.0M ohm	<1.0

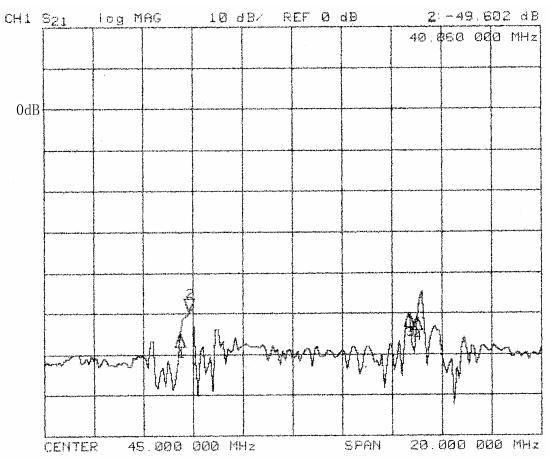


# 3.6 Frequency response

#### **Transfer function channel 49:**



# SHOULDER ELECTRONICS LIMITED



#### **Isolation between 40 and 49:**