CLOCK OSCILLATORS "H53" series 5x3.2 mm

Logic: HCMOS Wave Form: Square wave

MERCURY Since 1973

MEC 5A3

H53 (5x3.2x1.2 mm) is Mercury smallest footprint and lowest profile SMD clock oscillators. Its applications include PDAs, ATM, PCMCOA, networking, laptops, digital camera, wireless LAN and disk and tape drives. Output is TTL/CMOS compatible and Tri-state enable/disable is standard on pad 1.

General Specifications

 $T_A = +25^{\circ}C$, V_{DD} at specified voltage, CL = 15 pF

Input Voltage (V _{np})		$V_{DD} = +3.3 \text{ V D.C.} \pm 10\%$	$V_{DD} = +5.0 \text{ V D.C.} \pm 10\%$	
Mercury Model		3H53	5H53	
Frequency Range		2.5 MHz ~66.0 MHz		
Output Logic		HCMOS		
Output Voltage	HIGH "1"	2.97 V min.	4.5 V min.	
Output Voltage LOW "0"		0.33 V max.	0.5 V max.	
Rise Time / Fal	ll Time	F	7	
$(0.1V_{DD} \leftrightarrow 0.9)$	9 V _{nn})	5 n sec. max.	7 n sec. max.	
Output Load		15 pF		
		2.5 ~19.9 MHz: 8 mA max.	2.5 ~19.9 MHz: 15 mA max.	
Current Consur	mation	20.0 ~40.0 MHz: 15 mA max.	20.0 ~40.0 MHz: 25 mA max.	
	Inhrion	40.1 ~59.9 MHz: 22 mA max.	40.1 ~59.9 MHz: 40 mA max.	
		60.0 ~66.0 MHz: 25 mA max.	$60.0 \sim 66.0$ MHz: 45 mA max.	
	Commercial	Stability code "A": ±25 ppm over 0°C to +		
	(0°C to +70°C)	Stability code " B ":±50 ppm over 0°C to +70°C		
Frequency	Temperature code	Stability code "C": ±100 ppm over 0°C to +70°C")		
Stability ⁽¹⁾	is 'C"	If non-standard please enter the desired stability after the "C".		
Stability		For example "C20" represents ± 20 ppm over 0 to $+70^{\circ}$ C		
	Industrial	Stability code "D": ±25 ppm over -40°C to +85°C		
	(-40°C to +85°C)	Stability code "E":±50 ppm over -40°C to +85°C		
	Temperature code	Stability code "F":±100 ppm over -40°C to +85°C		
is 'I"		If non-standard please enter the desired stability after the "I".		
		For example "I20" represents ± 20 ppm over -40 to $+85^{\circ}$ C		
Duty Cycle (syr	mmotry)	Standard: $50\% \pm 10\%$.		
Duly Cycle (Syl	ninietry)	Option: 50±5%		
Start-up Time (Ts)		2.5 ~ 32 MHz: 5 m sec. max.		
		32+MHz: 10 m sec. max.		
Phase Jitter RMS		10 p sec. typical		
		If no connection or voltage of 2.2V or greater is applied to pad No. 1.: The output is active		
Pin 1		r lower is applied to pad 1: The output is high impedance		
	Internal 10K ohms p			
		n sec. max.; Enable time is 100 m sec. max.		
Storage Temperature		-50°C to +100°C		
Aging		± 5 ppm per year max.		

⁽¹⁾Inclusive of 25°C tolerance, operating temperature range, $\pm 10\%$ input voltage variation, load change, aging, shock and vibration.

MERCURY <u>www.mercury-crystal.com</u>

Taiwan: TEL (886)-2-2406-2779, FAX (886)-2-2496-0769, e-mail: sales-tw@mercury-crystal.com U.S.A.: TEL (1)-909-466-0427, FAX (1)-909-466-0762, e-mail: <u>sales-us@mercury-crystal.com</u>

	<i>, , , , , , , , , ,</i>		
MERCURY	Page 1 of 3	Date: July. 25, 2007	Rev. 2

Environment Performance Specifications

Green Requirement	RoHS compliant; Pb-free product		
Storage temp. range	-55 to +125°C		
Humidity	85% RH, 85°C, 48 hours		
Hermetic seal	Lead rate 2x10 ⁻⁸ ATM-cm ³ /sec max.		
Solderability	MIL-STD-202F method 208E		
Reflow	260°C for 10 sec.		
Vibration	MIL-STD-202F method 204, 35G, 50 to 2000 Hz		
Shock	MIL-STD-202F method 213B, test condi. E, 1000GG ¹ / ₂ sine wave		
MIL-0-55310	Exceeds environmental and electrical spec. of equivalent MIL-0-55310		
Packaging	12 mm tape and reel; 1000 pcs /reel		

Part Number Format and Example:

Example: 3H53-AT-13.000-S

Explanation: H53 clock oscillator with pad 1 Tri-state, +3.3 V supply voltage, ± 25 ppm frequency stability over 0 to $+70^{\circ}$ C, 13.000 MHz, duty cycle is 45% / 55%.

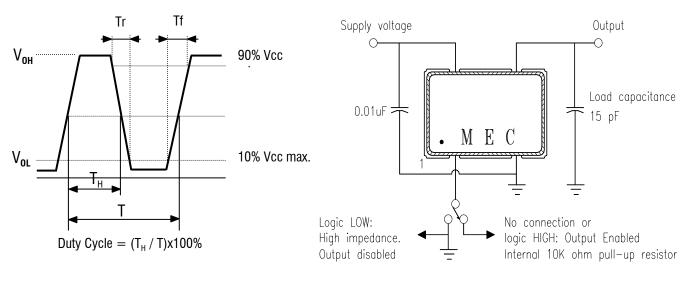
•: Voltage codes: **"3**" for +3.3 V; **"5**" for +5.0 V

②: Product series **③**: Frequency stability code: "A" ~ "F" or custom. See table above.

④: "T": Tri-state option on pad 1 (Tri-state option is standard if not specified), leave blank if tri-state is not required ● Frequency in MHz ⑤: "S" as prefix for 45% / 55% duty cycle option. Leave blank if duty cycle is 40% / 60% (standard).

H53 OUTPUT WAVEFORM:

H53 Test Circuit:



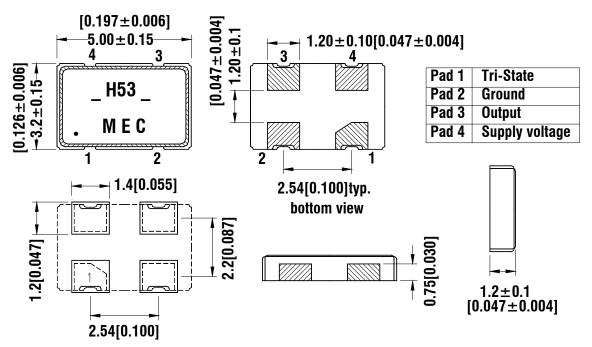
MERCURY Page 2 of 3 Date: July. 25, 2007 Rev. 2

CLOCK OSCILLATORS "H53" series 5x3.2 mm

MERCURY Since 1973

H53 Package Dimensions and Recommended Pad Layout:

unit mm[inches]



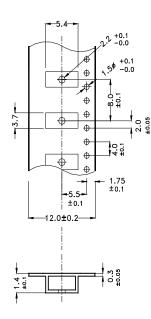
Chamfered pad is pad No. 1. Count counter-clockwise when looking at top view. Count clockwise when looking at bottom view.

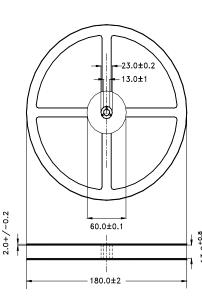
H53 Tape and Reel Dimensions

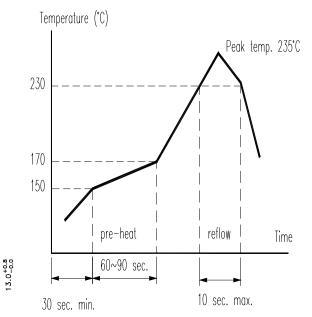
unit: mm

Reflow Soldering Condition

1000 pcs per reel







MERCURY	Page 1 of 3	Date: July. 25, 2007	Rev. 2