# Ceramic Resonators (CERALOCK®)



# **Lead Type Two-Terminals CSBLA Series**

"CERALOCK" with two leaded terminals.

The CSBLA series ceramic resonator owe their development to MURATA's innovative expert technologies and the application of mass production techniques typically utilized in the manufacture of piezoelectric ceramic components. Because of their high mechanical Q and consistent high quality, the CSBLA series are ideally suited to microprocessor and remote control unit applications.

#### ■ Features

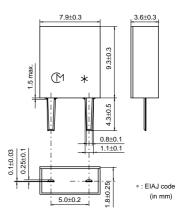
- 1. The series is stable over a wide temperature range and with respect to long-term aging.
- 2. The series comprises fixed, tuned, solid-state devices.
- 3. The resonators are miniature and light weight.
- 4. They exhibit excellent shock resistance performance.
- Oscillating circuits requiring no adjustment can be designed by utilizing these resonators in conjunction with transistors or appropriate ICs.

#### Applications

- Square-wave and sine-wave oscillator.
- Clock generator for microprocessors.
- Remote control systems.

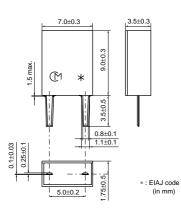


CSBLA\_E 375-429kHz



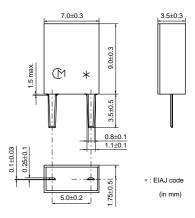


CSBLA\_E 430-509kHz



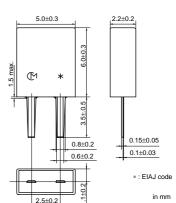


CSBLA\_E 510-699kHz





CSBLA\_J 700-1250kHz



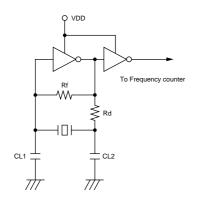


Part Number	Oscillating Frequency (kHz)	Initial Tolerance	Temp.Stability (%)	Temperature Range (°C)	Aging (10 years) (%)	Use
CSBLA_E	375 to 699	±2kHz	±0.3	-20 to 80	±0.3	-
CSBLA_J	700 to 1250	±0.5%	±0.3	-20 to 80	±0.3	-

Irregular or stop oscillation may occur under unmatched circuit conditions. Please check the actual conditions prior to use.

The order quantity should be an integral multiple of the "Minimum Quantity" shown in the packaging page.

## ■ Oscillation Frequency Measuring Circuit



## ■ Oscillation Frequency Temperature Stability

