

Epson Toyocom

kHz RANGE CRYSTAL UNIT SMD

MC - 306 MC - 405 / MC - 406

•Frequency range : 32.768 kHz (20 kHz to 165 kHz)
•Thickness : 2.54 mm Max.(MC-306)

: 2.54 mm Max.(MC-306) 3.60 mm Max.(MC-405 / 406)

•Overtone order : Fundamental /Overtone (307.2 kHz)

• Applications : Clock and Microcomputer



Product Number (please contact us)
MC-306 : Q13MC3061xxxx00
MC-405 : Q14MC4051xxxx00
MC-406 : Q14MC4061xxxx00







Actual size

MC-306

MC-405 / 406



Specifications (characteristics)

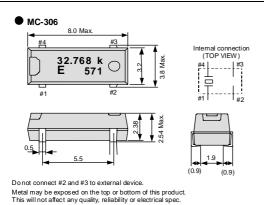
ltem		Symbol	Specifications		Remarks	
Nominal frequency range		f_nom	32.768 kHz	20 kHz to 165 kHz 307.2 kHz(MC-405 / 406)	Please contact us regarding available frequencies	
Temperature	Storage temperature	T_stg	-55 °C t	to +125 °C	Store as bare product after unpacking	
range	Operating temperature	T_use	-40 °C to +85 °C			
Level of drive		DL	1.0 μW Max.			
Frequency tolerance (standard)		f_tol	$\pm 20 \times 10^{-6}, \pm 50 \times 10^{-6}$	$\pm 50 \times 10^{-6}, \pm 100 \times 10^{-6}$	+25 °C, DL=0.1 μW	
Turnover temperature		Ti	+25 °C ±5 °C			
Parabolic coefficient		В	-0.04 × 10 ⁻⁶ / °C ² Max.			
Load capacitance		CL	6 pF to ∞ (standard :12.5 pF)		Please specify	
Motional resistance (ESR)		R ₁	$50 k\Omega$ Max. $55 k\Omega$ to $6 k\Omega$		As per below table	
Motional capacitance		C ₁	1.8 fF Typ.	4.0 fF to 0.6 fF	MC-306	
			2.0 fF Typ.	4.0 IF 10 0.6 IF	MC-405 / 406	
Shunt capacitance		C ₀	0.9 pF Typ.	2.0 pF to 0.6 pF	MC-306	
Shurit Capacita	ance	C 0	0.85 pF Typ.	2.0 pr 10 0.6 pr	MC-405 / 406	
Frequency aging		f_age	$\pm 3 \times 10^{-6}$ / year Max.	±5 × 10 ⁻⁶ / year Max.	+25 °C, First year	

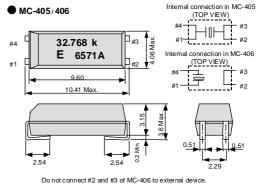
Motional resistance (ESR)

ı	Frequency	20 kHz≤f_nom< 31.2 kHz	31.2 kHz≤f_nom< 40 kHz	40 kHz≤f_nom< 90 kHz	90 kHz≤f_nom< 130 kHz	130 kHz≤f_nom≤165 kHz	307.2 kHz
ı	Motional resistance	55 kΩ Max.	35 kΩ Max.	20 kΩ Max.	12 kΩ Max.	10 kΩ Max.	6 kΩ Max.

External dimensions

(Unit:mm)





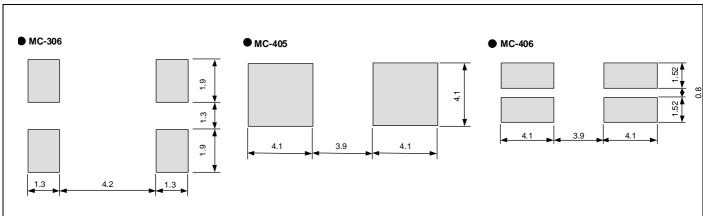
Do not connect #2 and #3 of MC-406 to external device.

The first digit of No. means:

5xxxx MC-405
6xxxx MC-406

Footprint (Recommended)

(Unit:mm)



"QMEMS" EPSON TOYOCOM

In order to meet customer needs in a rapidly advancing digital, broadband and ubiquitous society, we are committed to offering products that are one step ahead of the market and a rank above the rest in quality. To achieve our goals, we follow a "3D (three device) strategy" designed to drive both horizontal and vertical growth. We will to grow our three device categories of "Timing Devices", "Sensing Devices" and "Optical Devices", and expand vertical growth through a combination of products from these categories

A Quartz MEMS is any high added value quartz device that exploits the characteristics of quartz crystal material but that is produced using MEMS (micro-electro-mechanical system) processing technology.

Market needs are advancing faster than previously imagined toward smaller, more stable crystal products, but we will stay ahead of the curve by rolling out products that exceed market speed and quality requirements. We want to further accelerate the 3D strategy by QMEMS.

Quartz devices have become crucial in the network environment where products are increasingly intended for broadband, ubiquitous applications and where various types of terminals can transfer information almost immediately via LAN and WAN on a global scale. Epson Toyocom Corporation addresses every single aspect within a network environment. The new corporation offers "Digital Convergence" solutions to problems arising with products for consumer use, such as, core network systems and automotive systems.



PROMOTION OF ENVIRONMENTAL MANAGEMENT SYSTEM CONFORMING TO INTERNATIONAL STANDARDS

At Epson Toyocom, all environmental initiatives operate under the Plan-Do-Check-Action(PDCA) cycle designed to achieve continuous improvements. The environmental management system (EMS) operates under the ISO 14001 environmental management standard.

ISO 14000 is an international standard for environmental management that was established by the International Standards Organization in 1996 against the background of growing concern regarding global warming, destruction of the ozone layer and global deforestation

All of our major manufacturing and non-manufacturing sites, in Japan and overseas, completed the acquisition of ISO 14001 certification. In the future, new group companies will be expected to acquire the certification around the third year of operations.

WORKING FOR HIGH QUALITY

In order provide high quality and reliable products and services than meet customer needs,

Epson Toyocom made early efforts towards obtaining ISO9000 series certification and has acquired ISO9001 for all business establishments in Japan and abroad. We have also acquired ISO/TS 16949 certification that is requested strongly by major automotive manufacturers as standard.

QS-9000 is an enhanced standard for quality assurance systems formulated by leading U.S. automobile manufacturers based on the international ISO 9000 series.

ISO/TS 16949 is a global standard based on QS-9000, a severe standard corresponding to the requirements from the automobile industry.

► Explanation of the mark that are using it for the catalog

▶ Pb free. ▶ Complies with EU RoHS directive.			
Rolls	 ▶ Pb free terminal designed. Contains Pb in products exempted by RoHS directive. (Contains Pb in sealing glass, high melting temperature type solder or other.) ▶ Complies with EU RoHS directive. 		
For Automotive	▶ The products have been designed for high reliability applications such as Automotive.		

Notice

- •This material is subject to change without notice.
- Any part of this material may not be reproduced or duplicated in any form or any means without the written permission of Epson Toyocom.
- •The information, applied circuitry, programming, usage, etc., written in this material is intended for reference only. Epson Toyocom does not assume any liability for the occurrence of infringing on any patent or copyright of a third party. This material does not authorize the licensing for any patent or intellectual copyrights.
- •Any product described in this material may contain technology or the subject relating to strategic products under the control of the Foreign Exchange and Foreign Trade Law of Japan and may require an export license from the Ministry of International Trade and Industry or other approval from another government agency.
- You are requested not to use the products (and any technical information furnished, if any) for the development and/or manufacture of weapon of mass destruction or for other military purposes. You are also requested that you would not make the products available to any third party who may use the products for such prohibited purposes.
- •These products are intended for general use in electronic equipment. When using them in specific applications that require extremely high reliability, such as the applications stated below, you must obtain permission from Epson Toyocom in advance.
- / Space equipment (artificial satellites, rockets, etc.) / Transportation vehicles and related (automobiles, aircraft, trains, vessels, etc.) / Medical instruments to sustain life / Submarine transmitters / Power stations and related / Fire work equipment and security equipment / traffic control equipment / and others requiring equivalent reliability.
- In this new crystal master for Epson Toyocom, product codes and markings will remain as previously identified prior to the merger.

 Due to the on-going strategy of gradual unification of part numbers, please review product codes and markings, as they will change during the course of the coming months.

We apologize for the inconvenience, but we will eventually have a unified part numbering system for Epson Toyocom that will be user friendly.