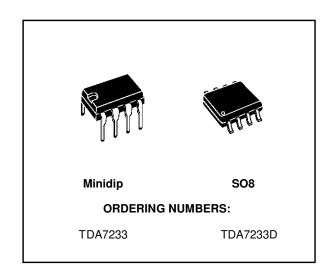
1W AUDIO AMPLIFIER WITH MUTE

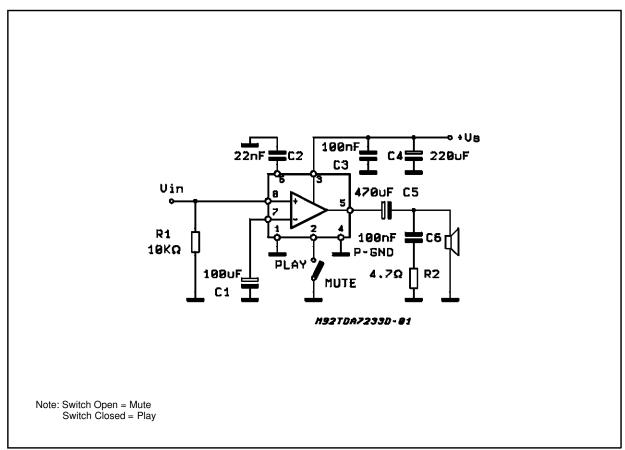
- OPERATING VOLTAGE 1.8 TO 15V
- EXTERNAL MUTE OR POWER DOWN FUNCTION
- IMPROVED SUPPLY VOLTAGE REJECTION
- LOW QUIESCENT CURRENT
- HIGH POWER CAPABILITY
- LOW CROSSOVER DISTORTION

DESCRIPTION

The TDA7233/D is a monolithic integrated circuit in 8 pin Minidip or SO8 package, intended for use as class AB power amplifier with a wide range of supply voltage from 1.8V to 15V in portable players, cordless telephones and Cellular Radios.



TEST AND APPLICATION CIRCUIT

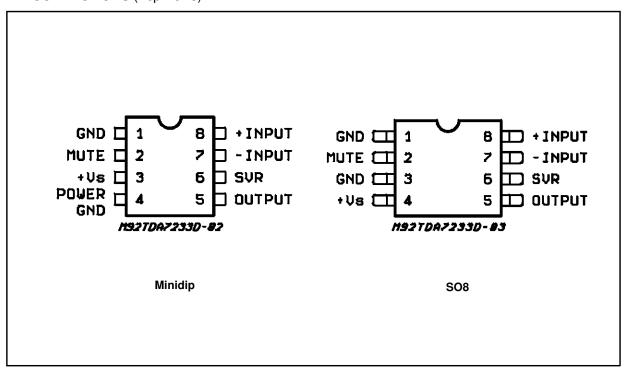


March 1995 1/7

ABSOLUTE MAXIMUM RATINGS

Symbol	Parameter	Value	Unit
Vs	Supply Voltage	16	V
lo	Output Peak Current	1	Α
P _{tot}	Total Power Dissipation at T _{amb} = 50°C	1	W
T_{stg}, T_{j}	Storage and Junction Temperature	-40 to 150	°C

PIN CONNECTIONS (Top views)



THERMAL DATA

Symbol	Parameter	SO8	Minidip	Unit	
R _{th j-amb}	Thermal Resistance Junction-ambient	Max.	200	100	°C/W

ELECTRICAL CHARACTERISTICS ($V_s = 6 \text{ V}$, $T_{amb} = 25 \text{ }^{\circ}\text{C}$, unless otherwise specified)

Symbol	Parameter	Test Condition	Min.	Тур.	Max.	Unit
Vs	Supply Voltage		1.8		15	V
Vo	Quiescent Out Voltage			2.7		V
		V _s = 3 V V _s = 9 V		1.2 4.2		V V
l _d	Quiescent Drain Current	MUTE HIGH		3.6	9	mA
		MUTE LOW		0.4		
l _b	Input Bias Current			100		nA
Po	Output Power	$\begin{array}{l} d=10 \ \% & f=1 \ \text{KHz} \\ V_s=12 \ V & R_L=8 \ \Omega \\ V_s=9 \ V & R_L=4 \ \Omega \\ V_s=9 \ V & R_L=8 \ \Omega \\ V_s=6 \ V & R_L=8 \ \Omega \\ V_s=6 \ V & R_L=4 \ \Omega \\ V_s=3 \ V & R_L=4 \ \Omega \\ V_s=3 \ V & R_L=8 \ \Omega \\ \end{array}$		1.9 1.6 1 0.4 0.7 110 70		W W W W W mW
d	Distortion	$P_0 = 0.5 W$ $f = 1 \text{ kHz}$ $R_L = 8 \Omega$ $V_s = 9 V$		0.3		%
G _v	Closed Loop Voltage Gain	f = 1 kHz		39		dB
Rin	Input Resistance	f = 1 kHz	100			ΚΩ
e _N	Total Input Noise (R _s = 10 kΩ)	B = Curve A		2		μV
		B = 22 Hz to 22 kHz		3		
SVR	Supply Voltage Rejection	$f = 100 \text{ Hz}, R_g = 10 \text{ K}\Omega$		45		dB
	MUTE Attenuation	$V_0 = 1 \text{ V f} = 100 \text{ Hz to } 10 \text{ kHz}$		70		dB
	MUTE Threshold			0.6		V
I _M	MUTE Current	V _S = 15V		0.4		mA

Figure 1: Output Power vs. Supply Voltage

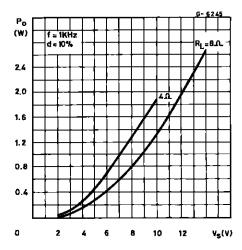


Figure 3: DC Output Voltage vs. Supply Voltage

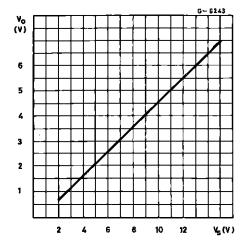


Figure 5: Total Dissipated Power vs. Supply Voltage

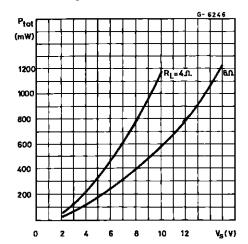


Figure 2: Supply Voltage Rejection vs. Frequency

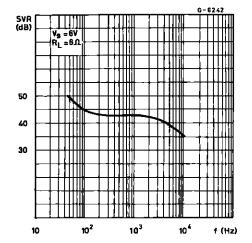
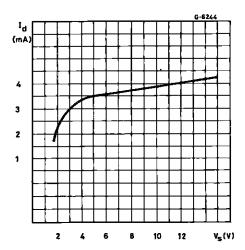
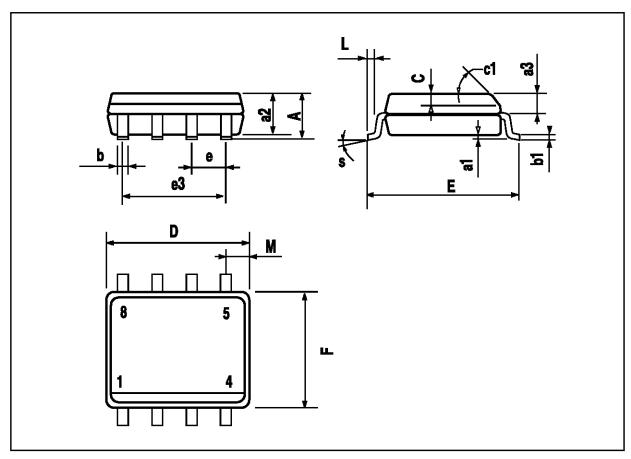


Figure 4: Quiescent Current vs. Supply Voltage



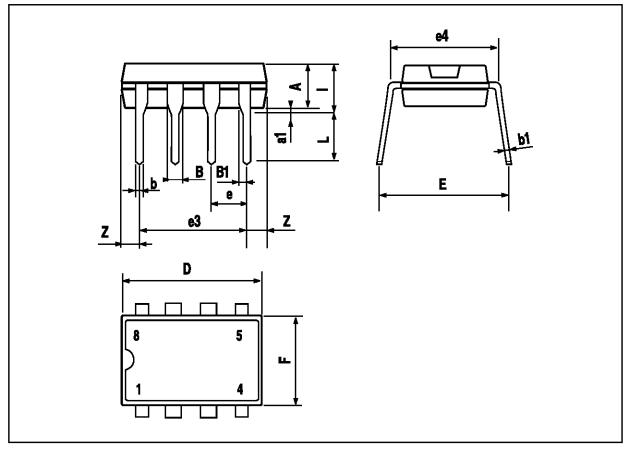
SO8 PACKAGE MECHANICAL DATA

DIM.	mm			inch			
DIM.	MIN.	TYP.	MAX.	MIN.	TYP.	MAX.	
Α			1.75			0.069	
a1	0.1		0.25	0.004		0.010	
a2			1.65			0.065	
аЗ	0.65		0.85	0.026		0.033	
b	0.35		0.48	0.014		0.019	
b1	0.19		0.25	0.007		0.010	
С	0.25		0.5	0.010		0.020	
c1			45°	(typ.)			
D	4.8		5.0	0.189		0.197	
E	5.8		6.2	0.228		0.244	
е		1.27			0.050		
e3		3.81			0.150		
F	3.8		4.0	0.15		0.157	
L	0.4		1.27	0.016		0.050	
М			0.6			0.024	
S	8° (max.)						



MINIDIP PACKAGE MECHANICAL DATA

DIM.	mm			inch			
	MIN.	TYP.	MAX.	MIN.	TYP.	MAX.	
А		3.32			0.131		
a1	0.51			0.020			
В	1.15		1.65	0.045		0.065	
b	0.356		0.55	0.014		0.022	
b1	0.204		0.304	0.008		0.012	
D			10.92			0.430	
E	7.95		9.75	0.313		0.384	
е		2.54			0.100		
e3		7.62			0.300		
e4		7.62			0.300		
F			6.6			0.260	
I			5.08			0.200	
L	3.18		3.81	0.125		0.150	
Z			1.52			0.060	



Information furnished is believed to be accurate and reliable. However, SGS-THOMSON Microelectronics assumes no responsibility for the consequences of use of such information nor for any infringement of patents or other rights of third parties which may result from its use. No license is granted by implication or otherwise under any patent or patent rights of SGS-THOMSON Microelectronics. Specifications mentioned in this publication are subject to change without notice. This publication supersedes and replaces all information previously supplied. SGS-THOMSON Microelectronics products are not authorized for use as critical components in life support devices or systems without express written approval of SGS-THOMSON Microelectronics.

© 1995 SGS-THOMSON Microelectronics - All Rights Reserved

SGS-THOMSON Microelectronics GROUP OF COMPANIES

Australia - Brazil - France - Germany - Hong Kong - Italy - Japan - Korea - Malaysia - Malta - Morocco - The Netherlands

Singapore - Spain - Sweden - Switzerland - Taiwan - Thaliand - United Kingdom - U.S.A.



This datasheet has been download from:

www.datasheetcatalog.com

Datasheets for electronics components.