TOSHIBA Bipolar Linear Integrated Circuit Silicon Monolithic

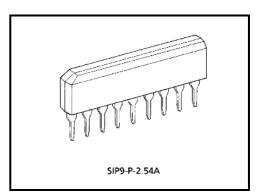
TA8125S

Dual Pre-Amplifier

The TA8125S is dual output preamplifier designed for car or home use. $\,$

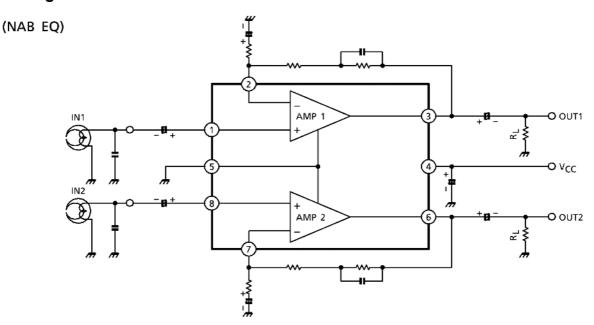
Features

- · High open loop voltage gain
 - : GVO = 100dB (typ.) at f = 1kHz
- Excellent channel separation and high ripple rejection
 - $$\begin{split} : CH_{sep} &= 65 dB \text{ (typ.)} \\ & \text{ (} f = 10 \text{kHz}, \, R_g = 2.2 \text{k}\Omega, \, V_{OUT} = 0.775 V_{rms} \text{ (} 0 dBm)\text{)} \\ : R.R. &= 50 dB \text{ (typ.)} \\ & \text{ (} f_{ripple} &= 100 \text{Hz}, \, R_g = 2.2 \text{k}\Omega, \, V_{OUT} = 0.775 V_{rms} \text{ (} 0 dBm)\text{)} \end{split}$$
- Low noise
 - : VNI = 1.0 µVrms (typ.) at Rg = 2.2 kΩ, BW = 20Hz~20kHz, NAB EQ
- Wide operating supply voltage range: V_{CC} (opr.) = 6~16V (Ta = 25°C)



Weight: 0.92g (typ.)

Block Diagram



Maximum Ratings (Ta = 25°C)

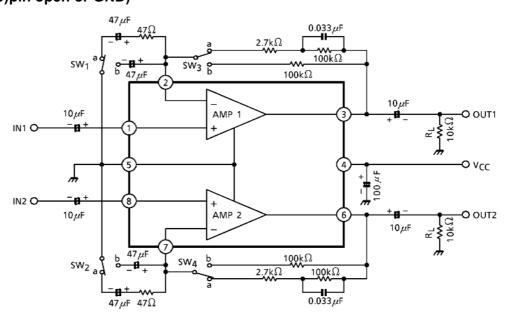
Characteristic	Symbol	Rating	Unit
Supply voltage	V _{CC}	16	V
Power dissipation (Note)	PD	700	mW
Operating temperature	T _{opr}	-30~80	°C
Storage temperature	T _{stg}	-55~150	°C

(Note) Derated above Ta = 25° C in the proportion of 5.6mW / $^{\circ}$ C.

Electrical Characteristics (unless otherwise specified, V_{CC} = 6V, f = 1kHz, R_g = 600 Ω , R_L = 10k Ω , Ta = 25°C)

Characteristic	Symbol	Test Cir– cuit	Test Condition	Min.	Тур.	Max.	Unit	
Quiescent current	Iccq	_	V _{IN} = 0	_	3	6	mA	
Voltage gain	G _{VO}	_	$V_{OUT} = 7.75 \mu V_{rms} (-100 dBm)$	75	100	_	- dB	
	GV	_	$V_{OUT} = 0.775V_{rms} (0dBm)$	38.5	41.5	44.5		
Maximum output voltage	V_{OM}	_	THD = 1%	1.0	1.8	_	V	
Equivalent input noise voltage	V _{NI}	_	$R_g = 2.2k\Omega$, B.W = 20Hz~20kHz	_	1.0	1.7	μV _{rms}	
Input resistance	R _{IN}	_	_	50	150	_	kΩ	
Total harmonic distortion	THD	_	V _{OUT} = 0.775V _{rms} (0dBm)	_	0.04	0.25	%	
Channel separation	CH _{sep}		f = 10kHz, V _{OUT} = 0.775V _{rms} (0dBm)		65		dB	
Ripple rejection ratio	R.R.	_	$f = 100Hz$, $R_g = 2.2kΩ$	_	50	_	dB	

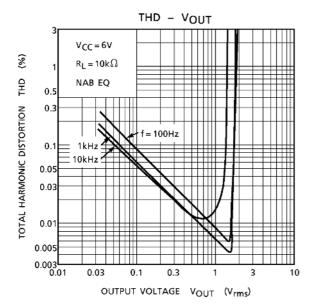
Test Circuit ((9)pin open or GND)

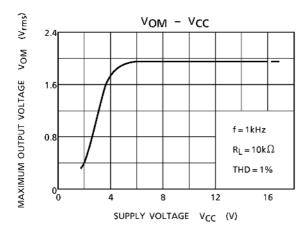


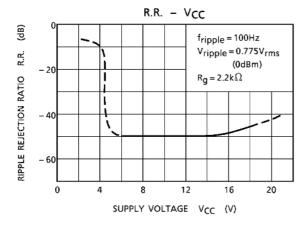
2

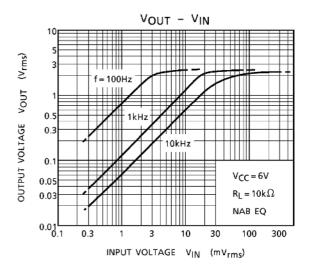
PIN9 : NC

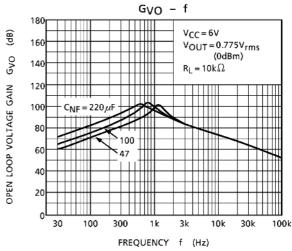
(*) $G_{VO}: SW_1 \sim SW_4 \rightarrow b SIDE$

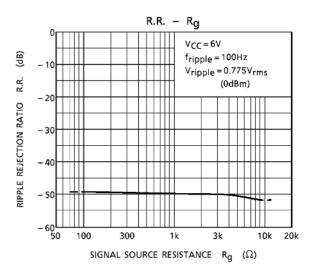


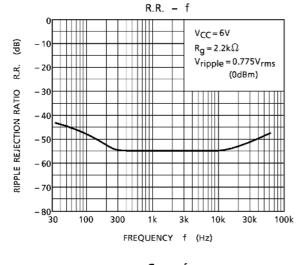


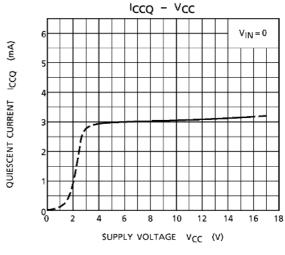


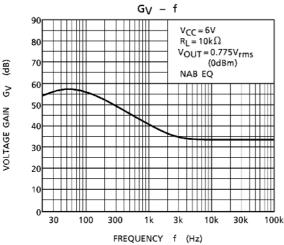


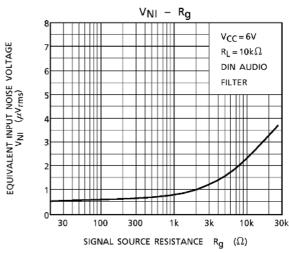


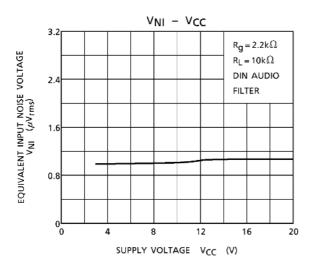


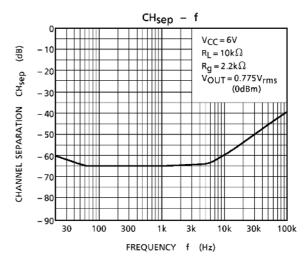


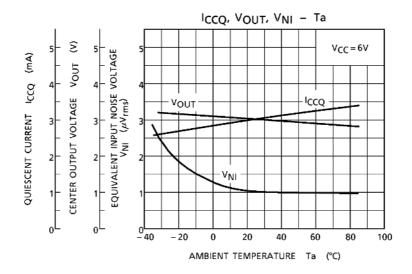


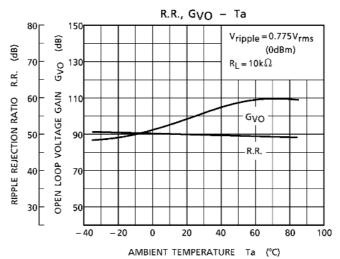




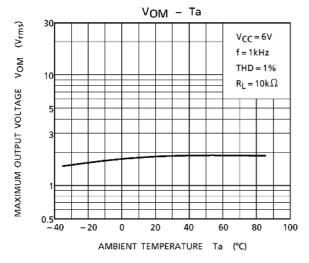


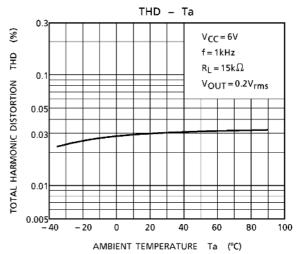




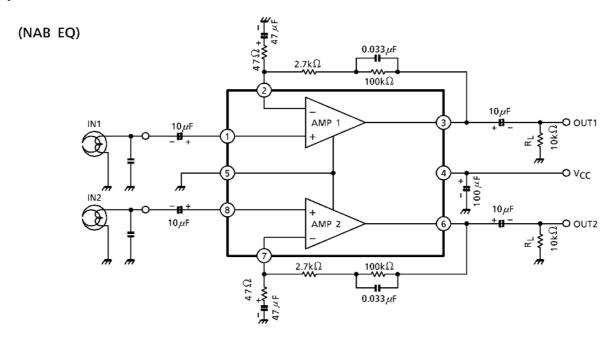


5





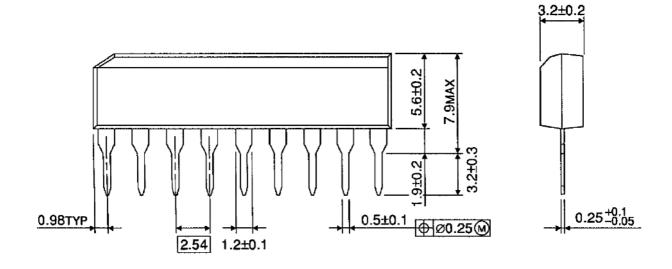
Application Circuit

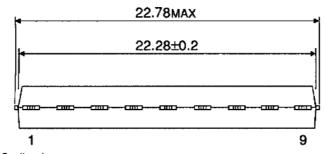


6 2002-10-30

Package Dimensions

SIP9-P-2.54A Unit: mm





Weight: 0.92g (typ.)

RESTRICTIONS ON PRODUCT USE

000707EBA

- TOSHIBA is continually working to improve the quality and reliability of its products. Nevertheless, semiconductor devices in general can malfunction or fail due to their inherent electrical sensitivity and vulnerability to physical stress. It is the responsibility of the buyer, when utilizing TOSHIBA products, to comply with the standards of safety in making a safe design for the entire system, and to avoid situations in which a malfunction or failure of such TOSHIBA products could cause loss of human life, bodily injury or damage to property. In developing your designs, please ensure that TOSHIBA products are used within specified operating ranges as set forth in the most recent TOSHIBA products specifications. Also, please keep in mind the precautions and conditions set forth in the "Handling Guide for Semiconductor Devices," or "TOSHIBA Semiconductor Reliability Handbook" etc..
- The TOSHIBA products listed in this document are intended for usage in general electronics applications (computer, personal equipment, office equipment, measuring equipment, industrial robotics, domestic appliances, etc.). These TOSHIBA products are neither intended nor warranted for usage in equipment that requires extraordinarily high quality and/or reliability or a malfunction or failure of which may cause loss of human life or bodily injury ("Unintended Usage"). Unintended Usage include atomic energy control instruments, airplane or spaceship instruments, transportation instruments, traffic signal instruments, combustion control instruments, medical instruments, all types of safety devices, etc.. Unintended Usage of TOSHIBA products listed in this document shall be made at the customer's own risk.
- The products described in this document are subject to the foreign exchange and foreign trade laws.
- The information contained herein is presented only as a guide for the applications of our products. No responsibility is assumed by TOSHIBA CORPORATION for any infringements of intellectual property or other rights of the third parties which may result from its use. No license is granted by implication or otherwise under any intellectual property or other rights of TOSHIBA CORPORATION or others.

8

The information contained herein is subject to change without notice.

This datasheet has been download from:

www.datasheetcatalog.com

Datasheets for electronics components.