

Type:ASK/OOK Super-Heterodyne Receiver Module

Model: CY01-XXX

1. Description:

CY01 is an ASK/OOK receiver super-heterodyne module adopted high integrated RF IC chips, which is designed specifically for unlicensed remote-control and wireless security receiver operating at 315 or 433.92MHz(custom frequency is available). We also can customize other frequency from 300MHz to 450MHz in USA under FCC Part 15 regulation or Europe under R&TTE 330-200 regulation. The CY01 is base on a single-conversion, super-heterodyne receiver architecture and incorporates an entire Phase-Locked Loop (PLL) for precise local oscillator generation. It can be used in OOK/ HCS/ PWM modulation signal and demodulate to digital signal. CY01 have a high performance at a competitive cost and easily to design your product.



2. Features:

- Frequency: 315M/433.92MHz (custom frequency is available)
- Low power consumption and low cost
- Higher stability (no adjust components) & coherence
- Very low RF re-radiation at the antenna;
- Higher sensitivity: -107dBm
- Operation temperature: -20°C ~70°C (It can custom to -40°C ~ 85°C upon requests)
- Supply voltage: 3.0 ~ 5.5V
- Low current: 2.8mA(5V, 315MHz)
- Be compatible with most (ASK/OOK) transmitters



3. Application

- Smart home system
- Remote controls
- Remote fan and light control
- Garage door and gate openers
- Alarm and security system

4. Pin Description

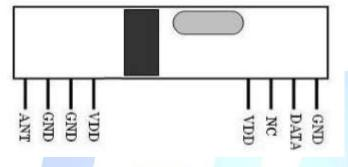


Figure1 CY01 Shape & Pins

Pin-out as showed in figure 1 above

Pin Name	Pin Definition						
ANT	RF signal input pin, connect antenna outside(Note1)						
GND	Connect to negative power supply						
GND	Connect to negative power supply						
VDD	Connect to positive power supply						
VDD	Connect to positive power supply						
NC	No connect						
DATA	Data output pin, connect to MCU or decoder's input pin						
GND	Connect to negative power supply						

Note 1: ANT pin is a 50 ohm antenna input. The length is about:

23cm for 315MHz

 $17 \mathrm{cm}\ \mathrm{for}\ 433.92 \mathrm{MHz}$



5. Electrical Characteristics:

Donomotor	Specification			Unit	Condition
Parameter	Min.	Тур.	Max.	Umt	Condition
Frequency Range		315	MHz	Other freq.	
riequency Kange		515		WITTZ	available
Receiver Sensitivity		-107		dBm	BER=10E-2
Data Rate	0.58	2.4	4.8	Kbps	Manchester code
Supply Voltage, VDD	3.0	5.0	5.5	V	DC
Current	2.8			mA	DC
Operating Temperature	-20/-40		70/85	°C	

Condition: Ta=25°C Vcc=5.0V Frequency=315MHz

Condition: Ta=25°C Vcc=5.0V Frequency=433.92MHz

Parameter	Specification			Unit	Condition
Farameter	Min.	Тур.	Max.	Umt	Condition
Eraguanay Danga		433.92		MHz	Other freq.
Frequency Range		433.92		MITZ	available
Receiver Sensitivity		-107		dBm	BER=10E-2
Data Rate	0.58	2.4	4.8	Kbps	Manchester code
Supply Voltage, VDD	3.0	5.0	5.5	V	DC
Current	4.0	1.		mA	DC
Operating Temperature	-20/-40		70/85	°C	

6. Mechanical Size: (Unit: MM)

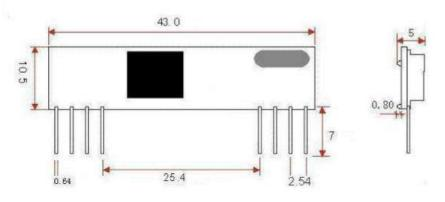
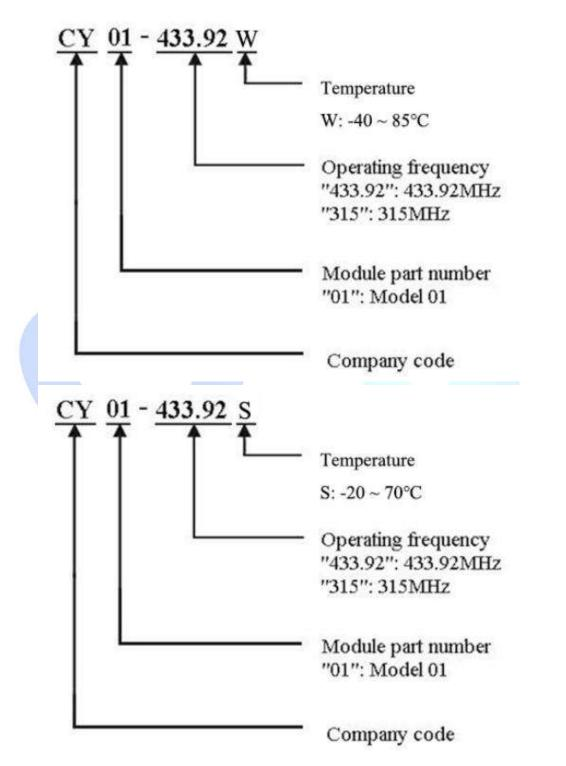


Figure2 CY01 Dimension







For more information and assistance, please contact us as follows:

CY WIRELESS TECHNOLOGY LIMITED Add: 1407, Block C, Tairan Building, 8th Tairan Road, Futian District, Shenzhen, Guangdong Province, China Website: <u>www.rficy.com</u> Email: <u>info@rficy.com</u>

