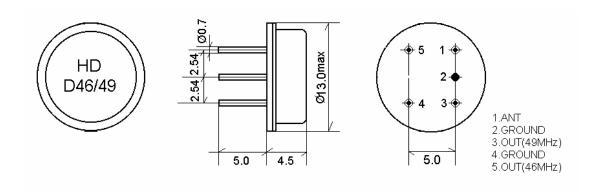
1.SCOPE

This specification shall cover the characteristics of SAW Duplexer used for the cordlessphone.

2. Construction

2.1 Dimension and materials

Type : D46/49



3. Characteristics

Standard atmospheric conditions

Unless otherwise specified, the standard rang of atmospheric conditions for making measurements and tests is as follows;

Ambient temperature : 15 to 35
Relative humidity : 25% to 85%
Air pressure : 86kPa to 106kPa

Operating temperature rang

Operating temperature rang is the rang of ambient temperatures in which the filter can be

operated continuously. -10 ~ +50

Storage temperature rang

Storage temperature rang is the rang of ambient temperatures at which the filter can be stored

without damage.

Conditions are as specified elsewhere in these specifications. $-40 \sim +70$

Reference temperature +25

3.1 Maximum Rating

DC voltage	V_{DC}	0	V	
Source power	Ps	15	dBm	

3.2 Electrical Characteristics

Characteristics of channel 46:

Source impedance $Z_s=50$ Load impedance $Z_L=50$

					• • •	
Iten	n	Freq	min	typ	max	
Nominal fr	Nominal frequency		-	46.79	1	MHz
Insertion attenuation 46.61~46.97MHz			3.0	4.5	dB	
20.00~		43.50MHz	30.0	35.0		dB
attenuation	49.67~49.99MHz		40.0	47.0		dB
	49.99~80.00MHz		30.0	35.0		dB
Temperature coefficient			-72		ppm/k	

 $T_{A} = 25$

Characteristics of channel 49:

Source impedance Zs=50

 $Load impedance \qquad \qquad Z_L \!\!=\!\! 50 \qquad \qquad T_A \!\!=\!\! 25$

Iten	n	Freq	min	typ	max	
Nominal fr	requency	f_N	-	49.83	-	MHz
Insertion attenuation 49.67~49.99MHz			3.0	4.5	dB	
20.0		46.61MHz	30.0	35.0		dB
attenuation	46.61~46.97MHz		40.0	47.0		dB
	53.50~80.00MHz		30.0	35.0		dB
Temperature coefficient				-72	•	ppm/k

Isolation between 46 and 49:

Source impedance Zs=50

Load impedance $Z_L=50$ $T_A=25$

Item	Freq	min	typ	max	
attenuation -	46.61~46.97MHz	40.0	48.0		dB
	49.67~49.99MHz	38.0	44.0		dB

3.3 Environmental Performance Characteristics

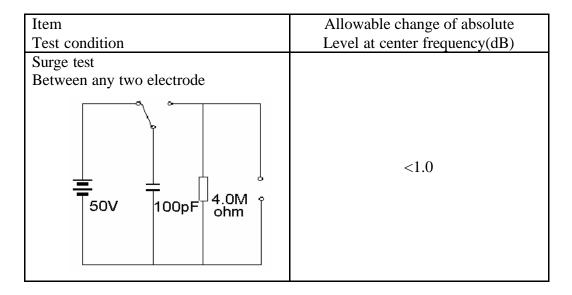
Item Test condition	Allowable change of absolute Level at center frequency(dB)	
High temperature test 70 16H,	< 1.0	
Low temperature test -25 2H	< 1.0	

Humidity test 40 90-95% 100H	< 1.0
Thermal cycle -25 ==70 3cycle 30min. 5min. 30min.	< 1.0
Solder temperature test Sold temp.260 for 10 sec.	< 1.0
Soldering Immerse the pins melt solder At 260 +5/-0 for 5 sec.	More then 95% of total area of the pins should be covered with solder

3.4 Mechanical Test

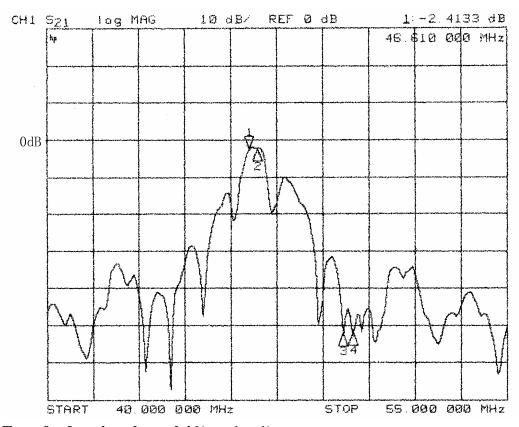
Item	Allowable change of absolute	
Test condition	Level at center frequency(dB)	
Vibration test		
Frequency 10~55Hz amplitude 1.5mm	<1.0	
3 directions 2 H each		
Drop test	<1.0	
On maple plate frome 1 m high 3 times	<1.0	
Lead pull test	<1.0	
Pull with 1 kg force for 30 seconds	<1.0	
Lead bend test	<1.0	
90° bending with 500g weigh 2 times	<1.0	

3.5 Voltage Discharge Test

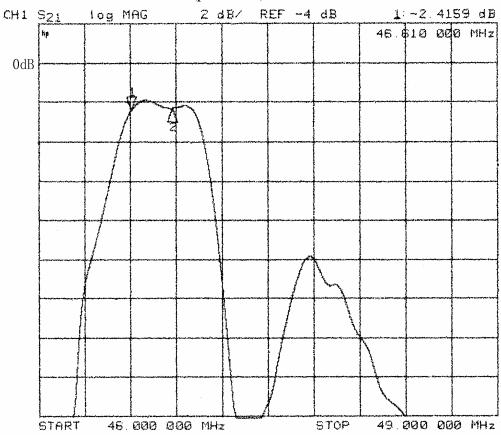


3.6 Frequency response

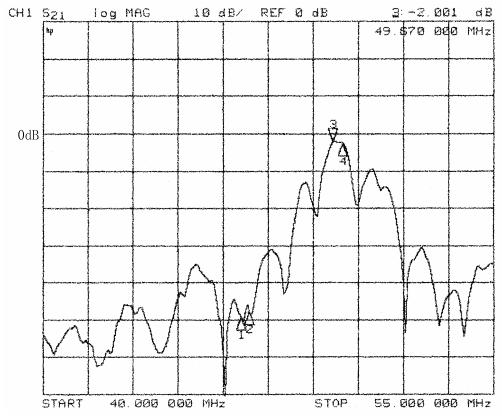
Transfer function channel 46:



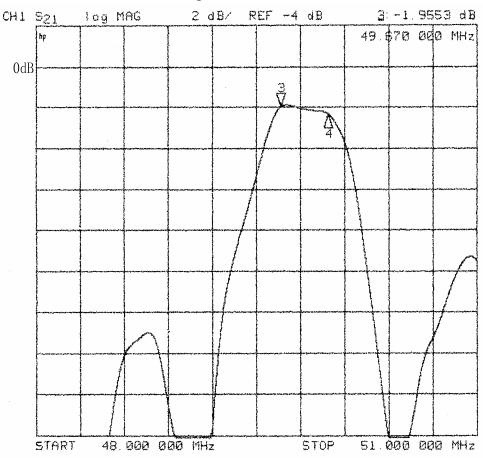
Transfer function channel 46(pass band):



Transfer function channel 49:



Transfer function channel 49(pass band):



Isolation between 46 and 49:

