Specification for Magnetic Transducer		Page	2/9	
		Revision No.	1.0	
Model No. :	KPM-G2502-K9585	Drawing No.	OEM9585R	

CONTENTS

1. Scope

范围

2. General

概要

3. Maximum Rating

额定极限条件

4. Electrical Characteristics

电性能

5. Measurement Block Diagram & Response Curve

测试图和曲线图

6. Physical Characteristics

机械性能

7. Environmental Characteristics

环境性能

8. Dimensions

尺寸

9. Packaging Standard

包装标准

10. Cautions

警告

11. Cautions for Use

注意事项

12. Revision

履历表

Specification for Magnetic Transducer		Page	3/9	
		Revision No.	1.0	
Model No. :	KPM-G2502-K9585	Drawing No.	OEM9585R	

1. 范围 Scope

This product specification is applied to the Magnetic Transducer in alarm systems. Please contact us when using this product for any other applications than described in the above.

本规格书适用于电磁式声响器,通常它用在系统中做报警或提示的声响器用,如果将该产品用于其它领域,请与我们取得联系。

2. 概要 General

2.1 Out-Diameter: Ø25mm

外径:

Ø25mm

2.2 Height

: 12.5mm

高度: 2.3 Weight 12.5mm

Z.J Weig

: 8 g.

重量:

8克

2.4 Case Material/Color : 壳体材质/颜色: PPO/Black PPO/黑

3. 额定极限条件 Maximum Rating

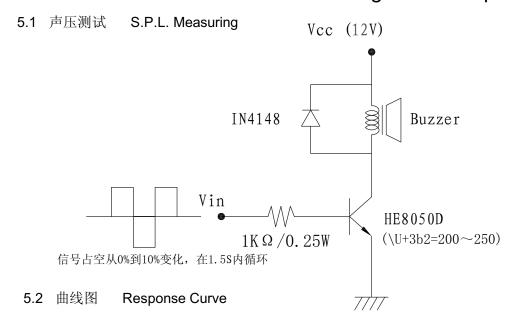
	项目 Item	规 格 Specification
3.1	工作温度范围 Operating Temperature Range	-40 ∼ +85°C
3.2	储存温度范围 Storage Temperature Range	-40 ∼ +85°C
3.3	额定电压 Rated Voltage	12V
3.4	工作电压 Operating Voltage	8∼15V

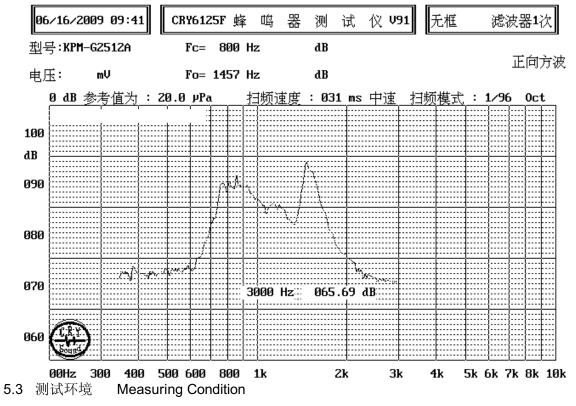
4. 电性能 Electrical Characteristics

	项目 Item	规 格 Specification
4.1	Min.Sound Pressure Level 最小声压	≥88dB/12V/800Hz/10cm
4.2	Coil Resistance 直流阻抗	120± 12 Ω

Specification for Magnetic Transducer		Page	4/9	
, , , , , , , , , , , , , , , , , , ,		Revision No.	1.0	
Model No. :	KPM-G2502-K9585	Drawing No.	OEM9585R	

5.测试图和曲线图 Measurement Block Diagram & Response Curve





温度+25±3℃,湿度60±10%R.H.标准测试状态,在没有疑问的场合,可以在温度+5~+35℃,湿度45~85%R.H.的范围内测试.

Part shall be measured under a condition (Temperature :+5 to +35 $^{\circ}$ C,Humidity :45 to 85%R.H.)unless the standard condition (Temperature :+25 $\pm 3^{\circ}$ C,Humidity :60 \pm 10 %R.H.) is regulated measure.

Specification for Magnetic Transducer		Page	5/9	
		Revision No.	1.0	
Model No.:	KPM-G2502-K9585	Drawing No.	OEM9585R	

6. 机械性能 Physical Characteristics

	实验项目 Item	实验条件 Test Condition	实验后规格 Specification	
6. 1	耐冲击性 Shock	峰值加速度 490m/s², 正向方波, XYZ三个方向各3次冲击实验后, 进行测试。 Sounder shall be measured after being applied shock(490m/s²) for each three mutually perpendicular directions to each of 3 times by half square wave.		
6. 2	耐振动性 Vibration Resistant	振动频率 10~30 Hz,1.5mm 全振幅,XYZ 三个方向各2小时试验后,进行测试。 Sounder shall be measured after being applied vibration of amplitude of 1.5mm with 10 to 30Hz band of vibration frequency to each of 3 perpendicular directions for 2 hours.	符合表1的要求	
			The measured value shall meet Table 1.	
6.3	耐焊接性 Soldering Heat Resistance	将产品的插针插入(插至距产品壳体1.5mm 处为止) +300±5℃的焊锡槽3±0.5秒或+260 ±5℃的焊锡槽10±1秒,然后在常温中放置4 小时后,进行测试。 Lead terminal are immersed up to 1.5mm from sounder's body in solder bath of +300±5℃ for 3±0.5 seconds or±260±5℃ for 10±1 seconds, and then sounder shall be measured after being placed in natural condition for 4 hours.		
6. 4	可焊性 Solderability	先将产品的插针浸入松香液5秒钟, 然后浸入+260±5℃熔融的锡槽中3±0.5秒. Lead terminals are immersed in rosin for 5 seconds and then immersed in solder bath of +260±5℃ for 3±0.5 seconds.	插针表面90% 以上被焊锡润湿.(插针的段面除外) 90% min. lead terminals shall be wet with solder. (Except the edge of terminal)	
6. 5	插针强度 Terminal Strength Pulling	分别在每个插针的轴向施加9.8 牛顿的静荷重10秒. The force 10 seconds of 9.8N is applied to each terminal in axial direction.	插针没有断开和可 No visible damage and cutting off	见的损化

Specification for Magnetic Transducer		Page	6/9	
1/DM 00500 1/0505		Revision No.	1.0	
Model No. :	KPM-G2502-K9585	Drawing No.	OEM9585R	

7. 环境性能 Environmental Characteristics

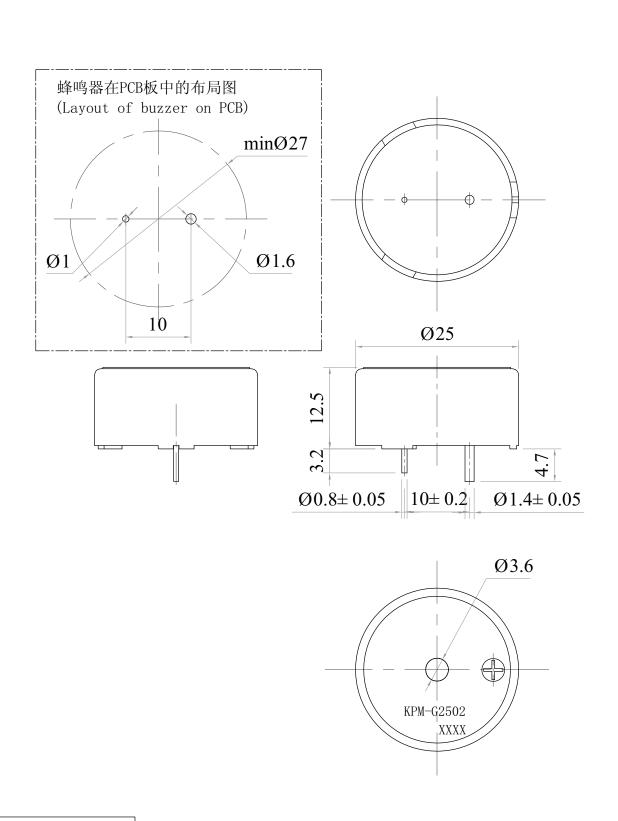
	Item	Specification
1	High Temperature Test 高温试验	After being placed in a chamber with +85±2℃ for 240 hours and then being placed in natural condition for 2 hours, sounder shall be measured. 放置于温度+85±2℃的烘箱内240 小时,然后取出,在常温下放置2小时后,测试声响器。
2	Low Temperature Test 低温试验	After being placed in a chamber with -40 ± 2 °C for 240 hours and then being placed in natural condition for 2 hours, sounder shall be measured. 放置于温度- 40 ± 2 °C的制冷箱内240 小时,然后取出,在常温下放置2小时后,测试声响器
3	Humidity Test 潮湿试验	After being placed in a chamber with 90 to 95%R.H. at +60±2 ℃ for 240 h and then being placed in natural condition for 2h, sounder shall be measured. 将产品置于湿度为 90~95%R.H,温度为60±2℃试验箱中 240 小时,然后在正常大气压条件下恢复2小时后,进行测量
4	Thermal Shock Test 热冲击试验	After being worked in a chamber at +85±2 ℃ for 1 hour, then sounder shall be placed in a chamber at -20±2 ℃ for 1 hour(1 cycle is the below diagram). After 10 above cycles, sounder shall be measured after being placed in natural condition for 2 hour. 将产品置于+85±2 ℃试验箱中,先工作1 小时,然后将产品置于-40±2 ℃试验箱中,再工作1小时,经过10个循环后,在正常大气压条件下恢复2小时,进行测量

表 1 Table 1

项 目	试验后变化量
Item	Specification after test
声压级	初始值±10dB
Sound Pressure Level	Initial Value±10dB

Specification for Magnetic Transducer		Page	7/9	
<u> </u>	•	Revision No.	1.0	
Model No. :	KPM-G2502-K9585	Drawing No.	OEM9585R	

8. Dimensions



FIRST ANGLE PROJECTION



UNIT : mm
Tolerance : ±0.5

Specification for Magnetic Transducer		Page	8/9	
		Revision No.	1.0	
Model No.:	KPM-G2502-K9585	Drawing No.	OEM9585R	

9. 包装标准 Packaging Standard

产品的外包装是纸箱,它应该清楚的标明型号,数量,出厂检验批号.在运输及储存的过程中,产品必须不会受到机械损伤.

Each minimum package unit of products shall be in a carton box and it shall be clearly marked with Part Number, quantity and outgoing inspection number.

There shall be no mechanical damage on products during transportation and/or in storage.

10. 警告 Cautions

如果产品使用于下列高可靠性的装置时,请与我们取得联系,以免对人的生命,财产和身体造成损害.

Please contact us before using our products for the undermentioned applications requiring especially high reliability in order to prevent defects which might directly cause damage to other party'slife, body or property(listed below).

- (1)Aircraft equipment 飞行设备
- (2)Aerospace equipment 航天设备
- (3)Undersea equipment 潜水设备
- (4)Medical equipment 医疗设备
- (5)Transportation equipment (automobiles, trains, ships) 交通设施
- (6)Traffic signal equipment 交通信号设备
- (7)Disaster prevention/crime prevention equipment 防灾害/防犯罪设备
- (8)Data-processing equipment 数据处理设备
- (9)Applications of similar complexity or reliability requirements comparable to the applications listed in the above 以及与上述相类似或可靠性要求更高的设备

11. 注意事项 Cautions for Use

11.1 如果产品所承受的机械应力超过规定的值,元件可能被破坏.

The component may be damaged if mechanical stress over this specification is applied.

11.0 在使用烙铁的情况下,应注意烙铁头的温度应该保持在+350℃以下, 并且焊接时间控制在3秒内.

In case of using solder iron for soldering, the top of soldering iron's temperature should be kept less than +350 $^{\circ}$ C. Moreover the soldering time should be also kept with in 3seconds.

Specificat	ion for Magnetic Transducer	Page	age 9/9	
Model No. :	KPM-G2502-K9585	Revision No.	1.0	
		Drawing No.	OEM9585R	

12. Revision

Rev. No.	DATE	PAGE	DESCRIPTION	SIGN	
1.0	2013. 04. 03	9	primary		
1. 1	2015. 05. 12	7/9	去掉20X7封口纸		