Specification for Transducer	Page	2/12
	Revision No.	1.0
Model No.: KPT-G1301P22-K9838	Drawing No.	OEM9838R

### **CONTENTS**

1. Scope

范围

2. General

概要

3. Electrical and Acoustic Characteristics.

电声参数

4. Reliability Test

可靠性试验

5. Measurement Block Diagram & Response curve

测试图和曲线图

6. Structure

结构

7. Dimensions

尺寸

8. Packing

包装

9. Cautions

警告

10. Cautions for Use

注意事项

11. Revision

履历表

Specification for Transducer	Page	3/12
N	Revision No.	1.0
Model No.: KPT-G1301P22-K9838	Drawing No.	OEM9838R

### 1. Scope

This product specification is applied to the piezoelectric sounder in alarm systems. Please contact us when using this product for any other applications than described in the above.

本规格书适用于压电式声响器,通常它用在系统中做报警或提示的声响器用,如果将该 产品用于其它领域,请与我们取得联系。

#### 2. General

2.1 Out-Diameter: Ø12.2 mm

外径:

Ø12.2 mm

2.2 Height

6.5 mm

高度:

6.5 mm

2.3 Weight

: 0.6 g

重量:

0.6克

2.4 Operating Temperature range:

-20∼+70°C without loss of function

工作温度: -20~+70℃

2.5 Store Temperature range:

-30∼+80  $^{\circ}$ C without loss of function

储藏温度: -30~+80℃

### 3. Electrical and Acoustic Characteristics.

Test condition: 15 ~ 35 °C, 25% ~ 85% RH, 860~1060 mbar 测试条件: 15~35 ℃, 25%~85%RH, 860~1060mbar

	Items	Specification
	项目	规格
1	Rated Voltage 额定电压	3Vp-р Square Wave
2	Max.Allowable Voltage 最大输入电压	30Vp-p Square Wave
3	Max.Rated Current 额定电流	1mA at 4.0KHz/3Vp-p Square Wave
4	Rated Frequency 额定频率	4.0KHz
5	Min.Sound Pressure Level 额定声压	70dB at 4.0KHz/3Vp-p Square Wave/10cm
6	Capacitance at 100Hz 电容量(at 100Hz)	9000pF±30%
7	Case Material/Color 壳体材质/颜色	PBT/BLACK

Specification for Transducer	Page	4/12
· · · · · · · · · · · · · · · · · · ·	Revision No.	1.0
Model No. : KPT-G1301P22-K9838	Drawing No.	OEM9838R

# 4. Reliability Test

	实验项目 Item	实验条件 Test Condition	实验后规格 Specification
1	耐冲击性 Shock	峰值加速度490m/s², 半正弦波, XYZ三个方向各3次冲击实验后, 测试声响器. Sounder shall be measured after being applied shock(490m/s²) for each three mutually perpendicular directions to each of 3 times by half sine wave.	- CP-SAMESIAGO
2	耐振动性 Vibration Resistant	振动频率 10~55~10 Hz,1.5mm 全振幅,XYZ 三个方向各2小时试验后,测试声响器. Sounder shall be measured after being applied vibration of amplitude of 1.5mm with 10 to 55 to 10Hz band of vibration frequency to each of 3 perpendicular directions for 2 hours.	符合表1的要求
3	耐焊接性 Soldering Heat Resistance	将声响器的插针插入(插至距声响器壳体 1.5mm处为止) +300±5℃的焊锡槽3±0.5秒或+260±5℃的焊锡槽10±1秒,然后在常温中放置4小时后,测试声响器.  Lead terminal are immersed up to 1.5mm from sounder's body in solder bath of +300±5℃ for 3±0.5 seconds or±260±5℃ for 10±1 seconds, and then sounder shall be measured after being placed in natural condition for 4 hours.	The measured value shall meet Table 1.
4	抗跌落性 Dropping	100cm高度/3回自然落下. free fall from 100cm with 3 times.	
5	连续运行 continuum run	方形波 30Vp-p 4.0KHz/240 小时 Square wave 30Vp-p 4.0KHz/240hours	
6	可焊性 Solderability	先将声响器的插针浸入松香液 5秒钟,然后浸入+260±5℃熔融的锡槽中3±0.5秒.  Lead terminals are immersed in rosin for 5 seconds and then immersed in solder bath of +260±5℃ for 3±0.5 seconds.	插针表面90%以 上被焊锡润湿.(插 针的段面除外) 90% min. lead terminals shall be wet with solder. (Except the edge of terminal)
7	插针强度 Terminal Strength Pulling	分别在每个插针的轴向施加 9.8牛顿的静荷 重10秒.  The force 10 seconds of 9.8N is applied to each terminal in axial direction.	插针没有断开和 可见的损伤 No visible damage and cutting off

Specification for Transducer	Page	5/12
	Revision No.	1.0
Model No.: KPT-G1301P22-K9838	Drawing No.	OEM9838R

# 4. Reliability Test

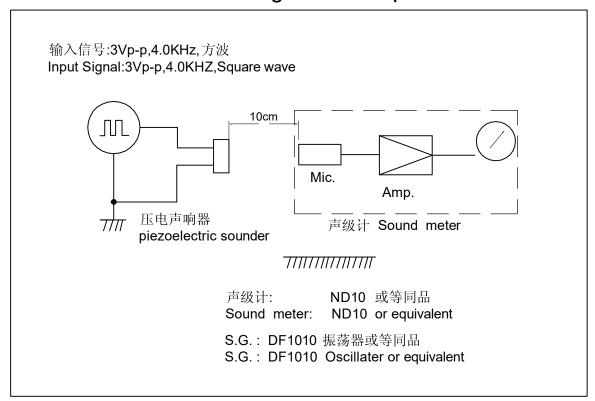
	实验项目 Item	实验条件 Test Condition	实验后规格 Specification
8	高温放置 Dry Heat Test (Storage)	放置于温度+85±2℃的烘箱内240小时,然后取出,在常温下放置4小时后,测试声响器。 After being placed in a chamber with +85±2℃ for 240 hours and then being placed in natural condition for 4 hours, sounder shall be measured.	·
9	低温放置 Cold Test (Storage)	放置于温度-40±2℃的制冷箱内240小时,然后取出,在常温下放置4小时后,测试声响器。 After being placed in a chamber with -40±2℃ for 240 hours and then being placed in natural condition for 4 hours, sounder shall be measured.	符合表1的要求 The measured value shall meet
10	耐湿性 Humidity	放置于 90%~95% R.H.,温度+40±2℃的环境试验箱内240小时,然后取出,在常温下放置4小时后,测试声响器。  After being placed in a chamber with 90 to 95%R.H. at +40± 2℃ for 240 hours and then being placed in natural condition for 4 hours, sounder shall be measured.	Table 1.
11	温度循环 Temperature Cycle	先放置于温度-30±2℃的试验箱内30分钟,然后放置于室温(+20℃)15分钟后,放置于+80±2℃的试验箱内30分钟,再放置于室温(+20℃)15分钟。 经过以上循环5次,在常温下放置4小时后,测试声响器。  After being placed in a chamber at -30±2℃ for 30 minutes, sounder shall be placed at room temperature(+20℃). After 15 minutes at this temperature, sounder shall be placed in a chamber at +80±2℃. After 30 minutes at this temperature, sounder shall be returned to room temperature (+20℃) for 15 minutes.  After 5 above cycles, sounder shall be measured after being placed in natural condition for 4 hours.	

#### 表 1 Table 1

项 目	试验后变化量
Item	Specification after test
声压级	初始值±10dB
Sound Pressure Level	Initial Value±10dB

Specification for Transducer	Page	6/12
	Revision No.	1.0
Model No. : KPT-G1301P22-K9838	Drawing No.	OEM9838R


## 5. Measurement Block Diagram & Response curve





Specification for Transducer	Page	7/12
NA	Revision No.	1.0
Model No.: KPT-G1301P22-K9838	Drawing No.	OEM9838R

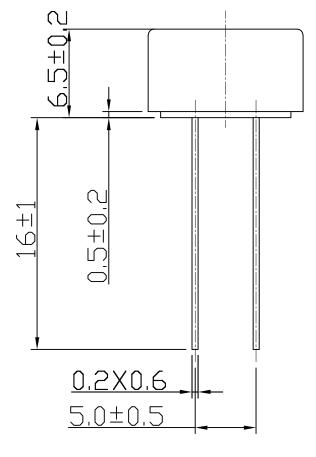
# 6. Structure

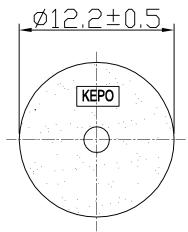


3	Case 売体	1	PBT	
2	Element	1	SUS304	
	蜂鸣片	·	Piezo ceramic	
1	Pin 插针	2	0.2/QSn6.5-0.1Y4	
No.	Part Name 型号	Q'TY	Material 材质	Remarks 备注

Specification for Transducer	Page	8/12
'	Revision No.	1.0
Model No. : KPT-G1301P22-K9838	Drawing No.	OEM9838R

### 7. Dimensions





FIRST ANGLE PROJECTION



UNIT : mm
Tolerance : ±0.5

Specification for Transducer	Page	9/12	
'	Revision No.	1.0	
Model No.: KPT-G1301P22-K9838	Drawing No.	OEM9838R	

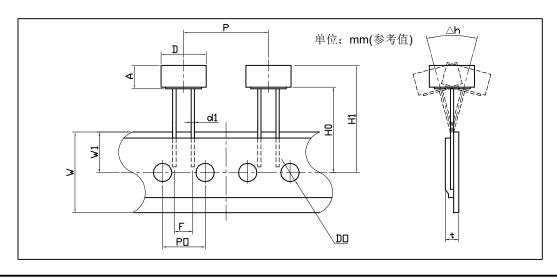
# 8. 包装标准 Packaging Standard

产品的外包装是纸箱,它应该清楚的标明型号,数量,出厂检验批号.在运输及储存的过程中,产品必须不会受到机械损伤.

Each minimum package unit of products shall be in a carton box and it shall be clearly marked with Part Number, quantity and outgoing inspection number.

There shall be no mechanical damage on products during transportation and/or in storage.

名称	代号	尺寸	公差	参 考
Name	Symbol	Dimension	Tolerance	preference
产品直径	_			
Product Diameter	D	Ø12.2	± 0.5	
产品高度				
Product Height	Α	6.5	± 0.2	
插针尺寸		0.2X0.6	± 0.2	
Pin Diameter	d1	0.270.0	± 0.∠	
产品间距		05.4	. 0. 5	
Product Distance	Р	25.4	± 0.5	
纸带孔间距		40.7		
Paper Tape Hole Distance	PO	12.7	± 0.2	
插针间距	_	<b>5</b> 0	. 0.5	
Pin Distance	F	5.0	± 0.5	
偏移量				
Excursion	∆h	0	± 1.0	
纸带宽				
Paper Tape Width	W	18.0	± 0.5	
定位间距				
Orientation Distance	W1	9.0	± 0.5	
产品上限位置	114	26.0 max.		
Upper Limit Place	H1	20.0 IIIax.		
产品下限位置	110	40.0	± 0.5	
low limit Place	H0	18.0	±0.5	
孔直径				
Hole Diameter	DO	Ø4.0	± 0.2	
纸带厚度				
Paper Tape Thickness	t	0.6	± 0.2	



Specification for Transducer	Page	10/12	
'	Revision No.	1.0	
Model No.: KPT-G1301P22-K9838	Drawing No.	OEM9838R	



Picture 1 500PCS



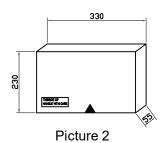
Picture 2 500PCS



Picture 3 5000PCS



Picture 4 5000PCS



Q'TY: 500 PCS SIZE:330x55x230mm

> Q'TY:5000PCS(10 Box) SIZE:470X340X285mm

Specification for Transducer	Page	11/12	
	Revision No.	1.0	
Model No.: KPT-G1301P22-K9838	Drawing No.	OEM9838R	

#### 9. 擎告 Cautions

如果产品使用于下列高可靠性的装置时,请与我们取得联系,以免对人的生命,财产和身体造成损害.

Please contact us before using our products for the undermentioned applications requiring especially high reliability in order to prevent defects which might directly cause damage to other party'slife, body or property(listed below).

- (1)Aircraft equipment 飞行设备
- (2)Aerospace equipment 航天设备
- (3)Undersea equipment 潜水设备
- (4)Medical equipment 医疗设备
- (5)Transportation equipment (automobiles, trains, ships) 交通设施
- (6)Traffic signal equipment 交通信号设备
- (7)Disaster prevention/crime prevention equipment 防灾害/防犯罪设备
- (8)Data-processing equipment 数据处理设备
- (9)Applications of similar complexity or reliability requirements comparable to the applications listed in the above 以及与上述相类似或可靠性要求更高的设备

#### 10. 注意事项 Cautions for Use

10.1 如果产品所承受的机械应力超过规定的值,元件可能被破坏.

The component may be damaged if mechanical stress over this specification is applied.

10.2 请注意保护工作电路不会因失误,跌落和温度变化而产生浪涌电压.

Please pay attention to protect operating circuit from surge voltage provided by something of force such as failing ,shock and temperature changing.

10.3 请注意永远不要给压电声响器施加直流电压.

Please pay attention never to be applied DC voltage to piezo sounder.

10.4 该声响器不适合洗涤,因为它不密封.

Washing of the component is not acceptable. Because it is not sealded.

**10.5** 在使用烙铁的情况下,应注意烙铁头的温度应该保持在+350℃以下,并且焊接时间控制在3秒内.

In case of using solder iron for soldering, the top of soldering iron's temperature should be kept less than +350  $^{\circ}$ C. Moreover the soldering time should be also kept with in 3seconds.

Specification for Transducer			Page 12/1		2	
			Revision No.	1.0		
Model No. : KPT-G1301P22-K9838				38R		
11.	Revisio	n				
Rev. No.	DATE	PAGE	DESCRIP	TION		SIGN
1.0	2013.08.05	1	primar	у		