

Data Sheet 847MHz SAW 3030 SPT847M3030A

V1.0

Description:

The Spectron SPT847M3030A is a SAW filter that work frequency ranges from 832 to 862MHz.It is designed for applications in IOT equipments and Information& Communications filed.

The SPT847M3030A provides +20 dBm power handling, low insertion loss and high out of band rejection.

The design and manufacturing of the SPT847M3030A exploit Spectron's exclusive TSAW technology to deliver competitive performance against state of the art at a low cost.

The SPT847M3030A is compatible with high volume, lead-free SMT soldering processes.

Features:

- Single-Ended Input and Output
- Terminating Impedance: 50Ω
- RoHS Compliant

Specifications:

- Operation Temperature:-40°C to +85°C
- Usable passband 30.0 MHz
- Compact miniature size
 - 3.0 mm × 3.0 mm footprint
 - 1.25 mm max-height

Applications:

- IOT equipments
- Information& Communications Devices

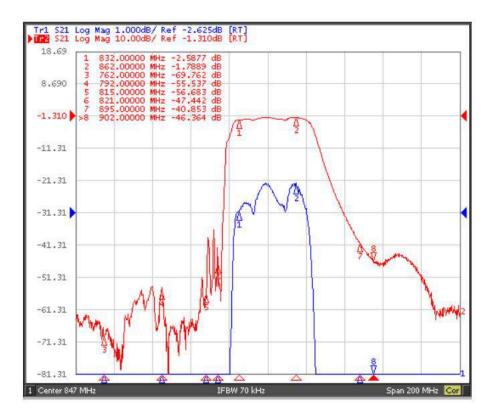
Electrical Specifications

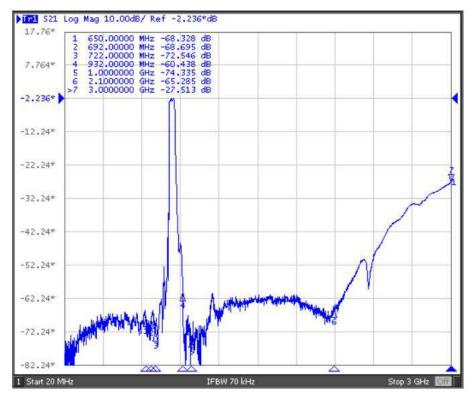
 Table 1 Electrical Specifications.

Test Temperature: $25^{\circ}C \pm 2^{\circ}C$

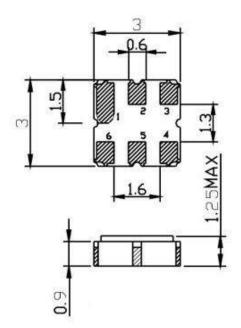
Item		Minimum	Typical	Maximum	Unit
Center Frequency	fc		847.00		MHz
Insertion Loss(min)	IL		1.5	2.0	dB
Insertion Loss 832.00 - 862.00MHz	IL		2.6	4.0	dB
Amplitude Ripple (p-p) 832.00 - 862.00MHz	∆a		1.0	2.0	dB
Group Delay Ripple 832.00 - 862.00MHz	GDR		40.0	100.0	ns
Absolute Attenuation	a				
20.00 - 650.00 MHz		50.0	55.0		dB
692.00 - 722.00 MHz		50.0	55.0		dB
762.00 - 792.00 MHz		45.0	50.0		dB
792.00 - 821.00 MHz		30.0	35.0		dB
902.00 - 932.00 MHz		35.0	40.0		dB
1000.00 - 3000.00 MHz		20.0	25.0		dB
Return Loss within 832.00 - 862.00MHz		9.5	11.0		dB

Figure 1 Electrical Characteristics: Frequency response.



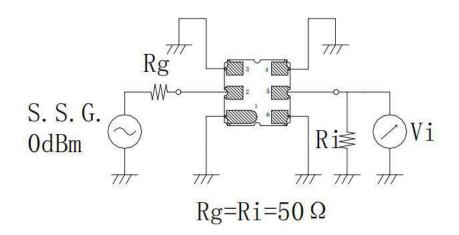


Package & Dimensions



Pin No.	Description	
2	Input	
5	Output	
1,3,4,6	Ground	

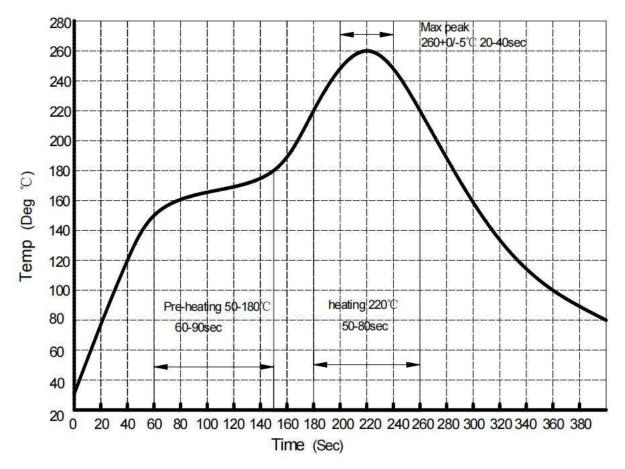
Test circuit



Maximum Ratings

Item		Value	Unit
Operation Temperature	т	-40 ~ +85	°C
Storage Temperature	T _{stg}	-40 ~ +125	°C
RF Power Dissipation	Р	20	dBm

Recommended SMT Solder Profile



Ordering Information

Part Number	Number of Devices	Container
SPT847M3030A	1000pcs	Tape and Reel

Reliability

No.	Test item	Test condition	
1	Temperature Storage	Temperature: $85^{\circ}C\pm 2^{\circ}C$, Duration: 250h, Recovery time: 2h±0.5h (2) Temperature: $-55^{\circ}C\pm 3^{\circ}C$, Duration: 250h, Recovery time: 2h±0.5h	
2	Humidity Test	Conditions: 60°C±2°C ,90~95% RH Duration: 250h	
3	Thermal Shock	Heat cycle conditions: TA=-55°C±3°C, TB=85°C±2°C, t1=t2=30min, Switch time: ≤3min, Cycle time: 100 times, Recovery time: 2h±0.5h.	
4	Vibration Fatigue	Frequency of vibration: 10~55HzAmplitude:1.5mmDirections: X,Y and ZDuration: 2h	
5	Drop Test	Cycle time: 10 times Height: 1.0m	
6	Solder Ability Test	Temperature: 245°C±5°C Duration: 3.0s5.0s Depth: DIP2/3 , SMD1/5	
7	Resistance to Soldering Heat	 (1) Thickness of PCB:1mm , Solder condition: 260°C±5°C , Duration: 10±1s (2) Temperature of Soldering Iron: 350°C±10°C, Duration: 3~4s, Recovery time : 2 ± 0.5h 	

Spectron Technologies, Spectron Microsystems, and the spectrum logo are among the trademarks of Spectron and/or its affiliates in the People's Republic of China, certain other countries, and/or the EU.

Copyright © 2022 Spectron. All Rights Reserved.

The term "Spectron" refers to Specton (Shenzhen) Technologies Co. Ltd and its subsidiaries.

Information furnished by Spectron is believed to be accurate and reliable. Spectron reserves the right to make changes without further notice to any products or data herein to improve reliability, function, or design. However, Spectron does not assume any liability arising from the application or use of this information, nor the application or use of any product or circuit described herein. Neither does Spectron convey any license under its patent rights nor the rights of others.

