SPECIFICATION

Customer

Applied To	•	
Draduat Nama	•	

Product Name: SPEAKER

Model Name : KP1227SP1

Drawing No. : KF3.001.265

Signature of Appronal

Signature of KEPO

Approved by	Checkde by	lssued by	Date

 Address:
 No.25 Baoyuan Road Dongqian Lake Industrial Area, Dongqian Lake Ningbo 315121, China Tel: +86(574)88371186, 88370330
 Fax: +86(574)88370329

 http://www.chinaacoustic.com
 E-mail: Sales@kepo.com.cn

Specification for Speaker	Page	2/9	
	Revision No.	1.0	
Model No. : KP1227SP1	Drawing No.	KF3.001.265	

CONTENTS

- 1. Scope
- 2. General
- 3. Electrical and Acoustic Characteristics.
- 4. Reliability Test
- 5. Measurement Block Diagram & Response curve
- 6. Structure
- 7. Dimensions
- 8. Packing
- 9. Revision

	Specification for Speaker		3/9
	· //D10070D1	Revision No.	1.0
Model No.		Drawing No.	KF3.001.265

1. Scope

This specification is applied to the dynamic speaker which is used all of the electrical acoustic product.

-- compact, rich sound

-- applications: mobile phone, PDA, notebook computer, etc. ..

2. General

- 2.1 Out-Diameter : 11.7 mm
- 2.2 Height : 2.7 mm
- 2.3 Weight : 1 g

2.4 Operating Temperature range:

-20~+70℃ without loss of function

2.5 Store Temperature range:

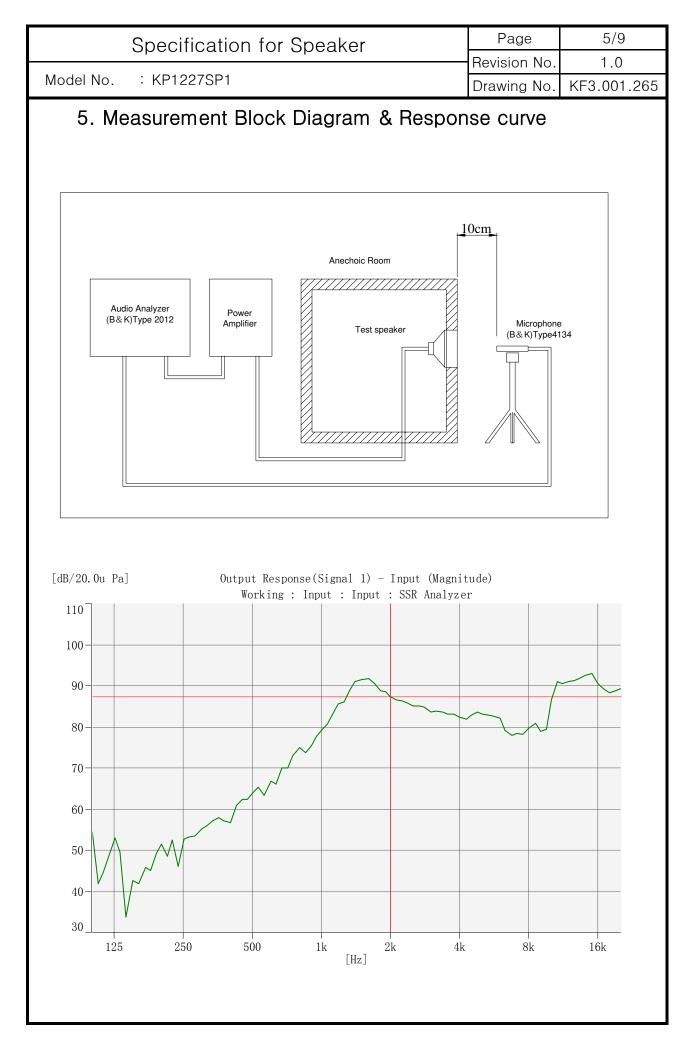
 $-40 \sim +85$ °C without loss of function

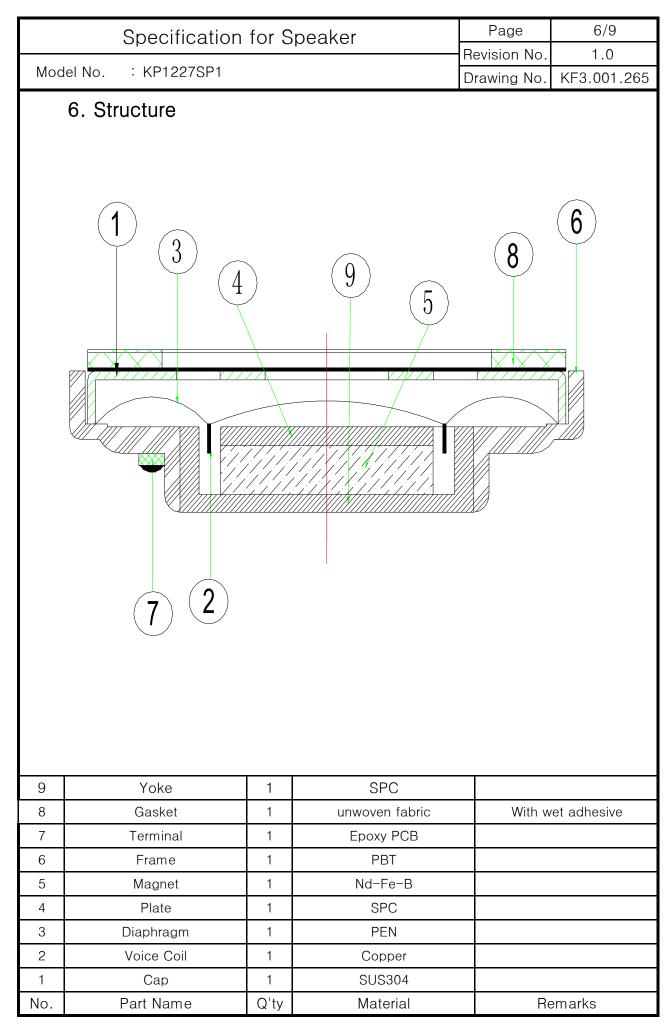
3. Electrical and Acoustic Characteristics.

Test condition : 15 \sim 35 °C, 25% \sim 85% RH, 860 \sim 1060 mbar

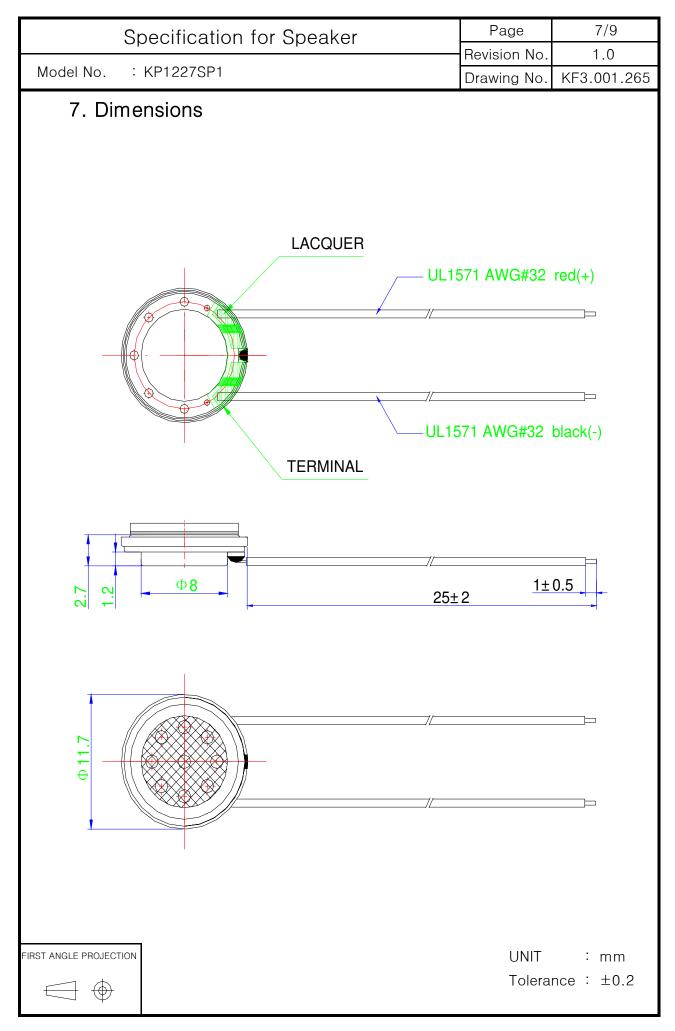
No	ltems	Specification	
1	Impedance	$8 \Omega \pm 15\%$ (1Vrms at 1KHz)	
2	Sound Pressure Level	86 dB ± 3dB (0.1W/0.1M at 2kHz)	
3	Resonance Frequency	1.3k Hz ± 20%	
4	Frequency Range	Fo ~20KHz	
5	Input Power	Rated 0.5 W / Max. 0.7 W	
6	Distortion	<10% Max. at 2kHz/2Vrms	
7	Buss and Rattle	Should not be audible buzzes,rattles when the 2V sine wave signal swept at frequency range.	
8	Polarity	When supplied plus D.C. voltage to (+) terminal, the cone diaphragm must move to forward.	

Specification for Speaker			Page	4/9		
Model No. : KD1027SD1		1.0 KF3.001.265				
	Model NO. KF1227SF1 Drawing No. KF3.001.265 4. Reliability Test After test(1~7item), the speaker S.P.L . difference shall be within ±3dB, and the appearance not exist any change to be harmful to normal operation (e.g. cracks,rusts,damages and especially distortion).					
No	ltems	Specificatio	Specification			
1	High Temperature Test	After being placed in a chamber with +85±3 °C for 96 hours and then being placed in natural condition for 1 hour, speaker shall be measured.				
2	Low Temperature Test	After being placed in a chamber with -40±3 ℃ for 96 hours and then being placed in natural condition for 1 hour, speaker shall be measured.				
3	Humidity Test	After being placed in a chamber with 85 to 90%R.H. at +40±2 °C for hours and then being placed in natural condition for 1 hour, speaker shall be measured.				
4	Thermal Shock Test	After being placed in a chamber at +70°C placed in a chamber at -20°C for 1 hour(1 After 6 above cycles, speaker shall be mean natural condition for 1 hour. +70°C -20°C 1 hour	cycle is the belo	ow diagram).		
5	Vibration Test	After being applied vibration of amplitude of 1.5mm with 10 to55Hz band of vibration frequency to each of 3 perpendicular directions for 1 hour, then placed in natural condition for 1 hour, speaker shall be measured.				
6	Drop Test	The speaker when mounted in the jig which weight 85g~100g, shall with stand 15 times random drops from a height of 1.5 meter to a concrete floor faced with 5mm thick hard wood board.and be nothing mechanical damage.				
7	Load test	After being applied loading white noise with input power 0.5W(2Vrms.) for 96 hours, then placed in natural condition for 1 hour, speaker shall be measured.				
8	Insulation test	When they are measured with DC 100V the insulation resistance between v.c. terminal and frame must be more than 1 $M\Omega$				

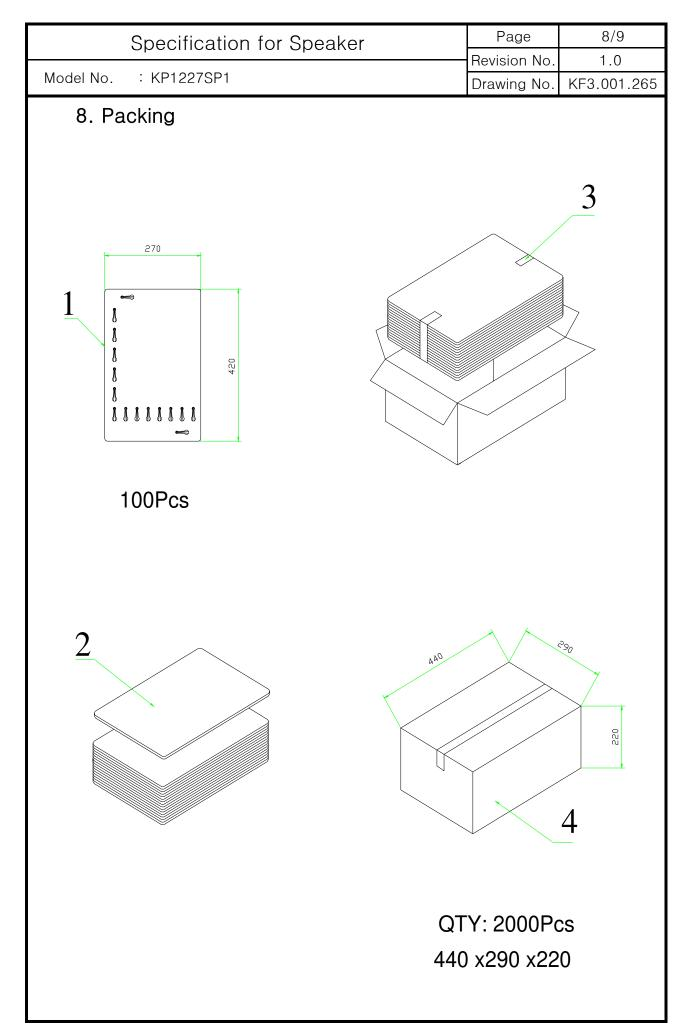




Ningbo Kepo Electronics Co.,Ltd.



Ningbo Kepo Electronics Co.,Ltd.



Specification for Speaker				Page 9/9		
Model No. : KP1227SP1			Revision No. Drawing No.			
9. Revision						
	9. Nevisio	ЛТ				
Rev. No.	DATE	PAGE	DESCRIPTION			BOM
1.0	2008-2-20		Primary			