

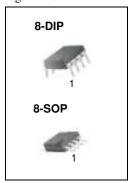
KA34063A SMPS Controller

Features

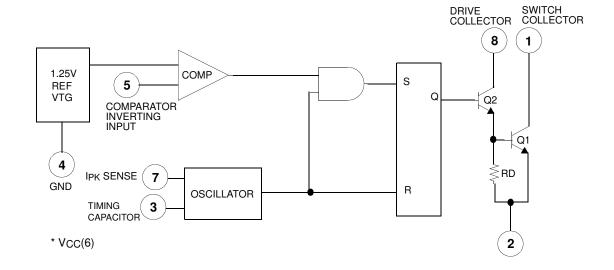
- Operation From 3.0 to 40V Input
- · Short Circuit Current Limiting
- Low Stand-by Current
- Output Switch Current of 1.5A Without External Transistors
- Output Voltage Adjustable
- Frequency of Operation From 100Hz to 100kHz
- Step-up, Step-Down or Inverting Switching Regulators

Description

The KA34063A is a monolithic regulator sub system intended for use as DC to DC converter. This device contains a temperature compensated bandgap reference, a duty cycle control oscillator, a driver, and a high current output switch. It can be used for step down, step up or inverting switching regulators as well as for series pass regulators.



Internal Block Diagram



Absolute Maximum Ratings

Parameter	Symbol	Value	Unit
Supply Voltage	Vcc	40	V
Comparator Input Voltage Range	VI(COMP)	-0.3 ~ +40	V
Switch Collector Voltage	V _C (SW)	40	V
Switch Emitter Voltage	V _E (SW)	40	V
Switch Collector To Emitter Voltage	VCE(SW)	40	V
Driver Collector Voltage	V _{C(DR)}	40	V
Switch Current	Isw	1.5	Α
Storage Temperature Range	TSTG	-65 ~ +150	°C

Electrical Characteristics

(VCC = 5.0V, $TA = 0^{\circ}C$ to $+70^{\circ}C$, unless otherwise specified)

Parameter	Symbol	Conditions	Min.	Тур.	Max.	Unit		
OSCILLATOR								
Charging Current	ICHG	VCC = 5 to 40V, TA = 25°C	22	31	42	μΑ		
Discharging Current	IDISCHG	V _{CC} = 5 to 40V, T _A = 25°C	140	190	260	μΑ		
Oscillator Amplitude	V(OSC)	TA = 25°C		0.5	-	V		
Discharge to Charge Current Ratio	K	V ₇ = V _{CC} , T _A = 25°C	5.2	6.1	7.5	-		
Current Limit Sense Voltage	VSENSE(C.L)	ICHG = IDISCHG T _A = 25°C	250	300	350	mV		
OUTPUT SWITCH								
Saturation Voltage 1 (Note1)	VCE(SAT)1	ISW = 1.0A VC(driver) = VC(SW)	-	0.95	1.3	V		
Saturation Voltage 2 (Note1,2)	VCE(SAT)2	ISW = 1.0A, VC(driver) = 50mA	-	0.45	0.7	V		
DC Current Gain (Note1,2)	GI(DC)	ISW = 1.0A, VCE = 5.0V, TA = 25°C	50	180	-	-		
Collector off State Current (Note1)	IC(OFF)	VCE = 40V, TA = 25°C	-	0.01	100	μΑ		
COMPARATOR								
Threshold Voltage	VTH	-	1.21	1.24	1.29	V		
Threshold Voltage Line Regulation	ΔV TH	VCC = 3 to 40V	-	2.0	5.0	mV		
Input Bias Current	IBIAS	V _I = 0V	-	50	400	nA		
TOTAL DEVICE								
Supply Current	Icc	V _{CC} = 5 to 40V, C _T = 0.001uF V ₇ = V _{CC} , V ₅ >V _{TH} pin2 = GND	-	2.7	4.0	mA		

Note:

- 1. Output switch tests are performed under pulsed conditions to minimize power dissipation.
- 2. These parameters, although guaranteed, are not 100% tested in production.

Typical Performance Characteristics

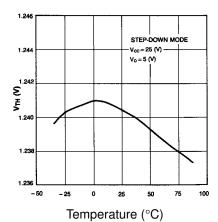
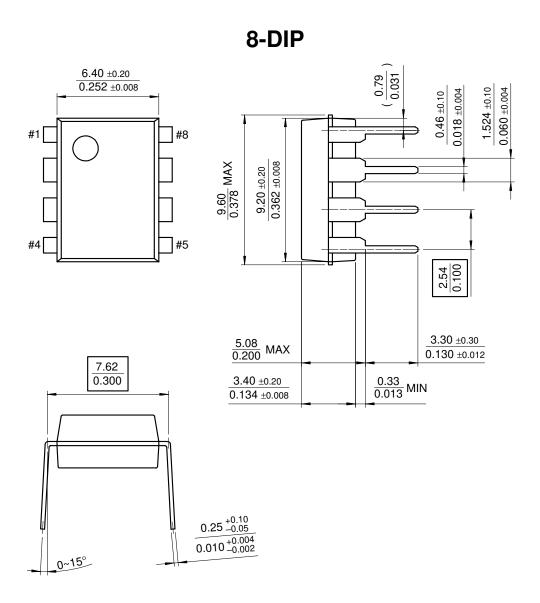


Figure 1. Temperature Drift (VTH)

Mechanical Dimensions

Package

Dimensions in millimeters

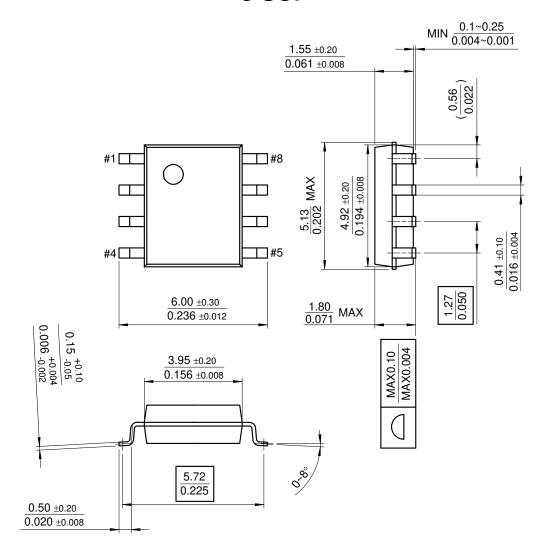


Mechanical Dimensions (Continued)

Package

Dimensions in millimeters

8-SOP



Ordering Information

Product Number	Package	Operating Temperature	
KA34063A	8-DIP	0 ∼ +70°C	
KA34063AD	8-SOP	0 ·· +/0 C	

DISCLAIMER

FAIRCHILD SEMICONDUCTOR RESERVES THE RIGHT TO MAKE CHANGES WITHOUT FURTHER NOTICE TO ANY PRODUCTS HEREIN TO IMPROVE RELIABILITY, FUNCTION OR DESIGN. FAIRCHILD DOES NOT ASSUME ANY LIABILITY ARISING OUT OF THE APPLICATION OR USE OF ANY PRODUCT OR CIRCUIT DESCRIBED HEREIN; NEITHER DOES IT CONVEY ANY LICENSE UNDER ITS PATENT RIGHTS, NOR THE RIGHTS OF OTHERS.

LIFE SUPPORT POLICY

FAIRCHILD'S PRODUCTS ARE NOT AUTHORIZED FOR USE AS CRITICAL COMPONENTS IN LIFE SUPPORT DEVICES OR SYSTEMS WITHOUT THE EXPRESS WRITTEN APPROVAL OF THE PRESIDENT OF FAIRCHILD SEMICONDUCTOR CORPORATION. As used herein:

- Life support devices or systems are devices or systems which, (a) are intended for surgical implant into the body, or (b) support or sustain life, and (c) whose failure to perform when properly used in accordance with instructions for use provided in the labeling, can be reasonably expected to result in a significant injury of the user.
- A critical component in any component of a life support device or system whose failure to perform can be reasonably expected to cause the failure of the life support device or system, or to affect its safety or effectiveness.

This datasheet has been download from:

www.datasheetcatalog.com

Datasheets for electronics components.