

规格书编号

SPEC NO:

产品规格书 SPECIFICATION

CUSTOMER 客 户:					
PRODUCT 产品:	SAW FILTER				
MODEL NO 型 号:	HDF155MF11	F2 \			
PREPARED 编 制:	n k CHECKED 审 核	核:_ 37 署			
APPROVED 批准:	MALDATE 日 期	月: 2006-5-11			
	,				
客户确认 CUSTOMER RECEIVED:					
审核 CHECKED	批准 APPROVED	日期 DATE			

无锡市好达电子有限公司 Shoulder Electronics Limited



SAW FILTER HDF155MF11

更改历史记录 History Record

更改日期 Date	规格书编号 Spec. No.	产品型号 Part No.	客户产品型号 Customer No.	更改内容描述 Modify Content	备注 Remark



1. SCOPE

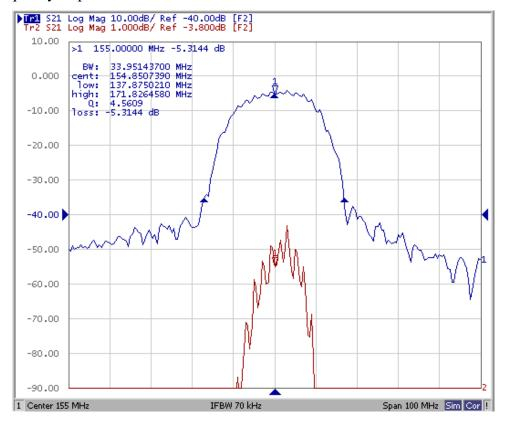
SAW FILTER

This specification shall cover the characteristics of SAW filter With F155M used for the page system.

2. ELECTRICAL SPECIFICATION

DC Voltage VDC	10V
AC Voltage Vpp	10V50Hz/60Hz
Operation temperature	-40°C to +85°C
Storage temperature	-45°C to +85°C
RF Power Dissipation	0dBm

2-1. Typcal frequency response



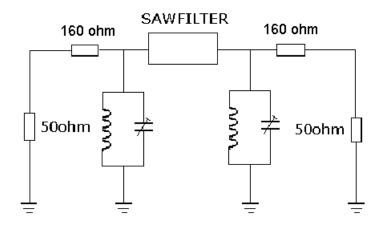


SAW FILTER HDF155MF11

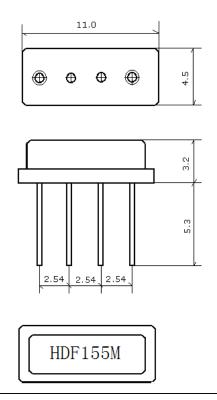
2-2Electrical characteristics

Part number	HDF155	Unit
Nominal center frequency (Fo)	155	MHz
Insertion Loss(Fo±4MHz)	6.5max	dB
Fo -100MHz to Fo -46.8MHz	50min	dB
Fo -46.8MHz to Fo-38.8MHz	50min	dB
Fo \pm 38.8MHz to 2.5 \times Fo	42min	dB
Input/Output Impedance(Nominal)	210//-12.3	Ω/pF

3. TEST CIRCUIT



4. DIMENSION



SAW FILTER HDF155MF11

5. ENVIRONMENTAL CHARACTERISTICS

5-1 High temperature exposure

Subject the device to $+85^{\circ}$ C for 16 hours. Then release the filter into the room conditions for 24 hours prior to the measurement. It shall fulfill the specifications in 2-2.

5-2 Low temperature exposure

Subject the device to -40° C for 16 hours. Then release the device into the room conditions for 24 hours prior to the measurement. It shall fulfill the specifications in 2-2.

5-3 Temperature cycling

Subject the device to a low temperature of -40° C for 30 minutes. Following by a high temperature of $+85^{\circ}$ C for 30 Minutes. Then release the device into the room conditions for 24 hours prior to the measurement. It shall meet the specifications in 2-2.

5-4 Resistance to solder heat

Dip the device terminals no closer than 1.5mm into the solder bath at 260° C $\pm 10^{\circ}$ C for 10 ± 1 sec. Then release the device into the room conditions for 4 hours. The device shall meet the specifications in 2-2.

5-5 Solderability

Subject the device terminals into the solder bath at 245° C $\pm 5^{\circ}$ C for 5s, More than 95% area of the terminals must be covered with new solder. It shall meet the specifications in 2-2.

5-6 Mechanical shock

Drop the device randomly onto the concrete floor from the height of 1m 3 times. the device shall fulfill the specifications in 2-2.

5-7 Vibration

Subject the device to the vibration for 1 hour each in x,y and z axes with the amplitude of 1.5 mm at 10 to 55 Hz. The device shall fulfill the specifications in 2-2.

6. REMARK

6.1 Static voltage

Static voltage between signal load & ground may cause deterioration &destruction of the component. Please avoid static voltage.

6.2 Ultrasonic cleaning

Ultrasonic vibration may cause deterioration & destruction of the component. Please avoid ultrasonic cleaning

6.3 Soldering

Only leads of component may be soldered. Please avoid soldering another part of component.