DATE	08-12-11	SPECIFICATION	
PAGE	1/7	SPECIFICATION	
MOI	DEL NA	AME : SMT7525	

SPECIFICATION FOR APPROVAL SMD ELECTRO-MAGNETIC TRANSDUCER

Model Name	SMT7525
Note	RoHS Compliant

CUSTOMER	
	DRAWN:
	CHECKED:
	APPROVED:

DATE	08-12-11	SPECIFICATION	
PAGE	E 2/7 SPECIFICATION		
МОГ	DEL NA	ME: SMT7525	

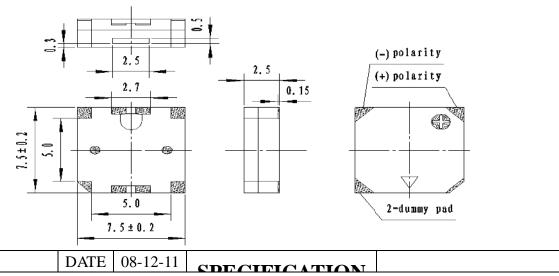
SMD ELECTRO-MAGNETIC TRANSDUCER

1	Model No.	SMT7525	
2	Rated Voltage (V)	3.6	
3	Operating Voltage (V)	2.5~4.5	
4	Coil Resistance (Ω)	15±3	
5	Resonant Frequency (Hz)	2700	
6	*Sound Output at 10cm (dB)	≥85	
7	*Current Consumption (mA)	≤100	
8	Operating Temperature (°C)	-20~+70	
9	Storage Temperature (°C)	-30∼+80	
10	Case material and colour	LCP / Black	

^{*}Applying rated voltage (Resonant frequency, 1/2 duty, Square wave)

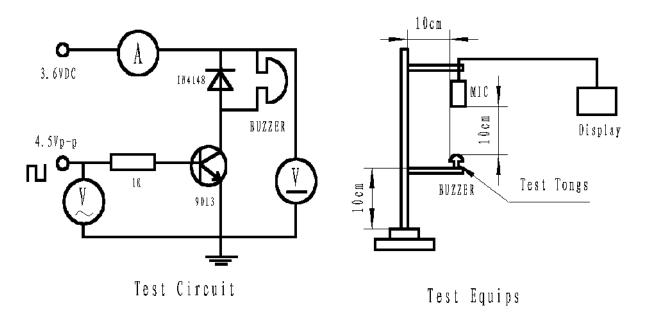
DIENSIONS (UNIT: mm)

Tolerance: ± 0.5 mm Except Specified

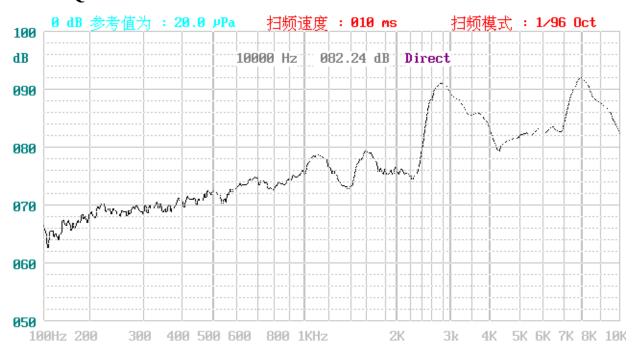


PAGE	3/7		
		MODEL NAME: SM	<i>IT7525</i>

TEST METHOD:



FREQUENCY RESPONSE:



DATE	08-12-11	SPECIFICATION	
PAGE	4/7	SPECIFICATION	
	-	MODEL NAME: SM	<i>IT7525</i>

RELIABLY TEST:

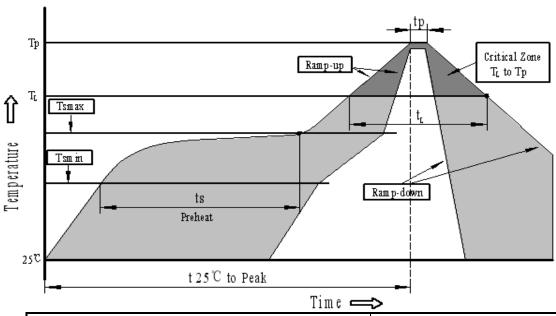
NO.	ITEM	TESTING CONDITION	VARIANCE AFTER TEST	
110.		The part shall be capable of withstanding a	VIIIIIIII TER TEST	
1	High temp. storage life	storage temperature is +80°C for 120 hours		
	Low temp.	The part shall be capable of withstanding a		
2	storage life	storage temperature is -30°C for 120 hours		
		Total 5 cycles,		
		1 cycle consisting of $-30\pm2^{\circ}$ C, 30 minutes		
3	Temp. Cycle	$20\pm5^{\circ}$ C 15 minutes		
		$80\pm2^{\circ}$ C, 30 minutes		
		$20\pm5^{\circ}$ C 15 minutes		
4	Humidity Test	30±2℃, 90~95% RH, 120 hours	After the test the part shall	
		The part shall be subjected to a vibration cycle	meet specifications without	
		is 10Hz in a period of 1 minute. Total peak	any degradation in	
5	Vibration Test	amplitude shall be 1.52mm(9.3g).	appearance and performance	
		The vibration test shall consist of 2 hours per	except SPL shall be initial	
		plane in each three mutually perpendicular planes for a total time of 6 hours.	value \pm 10dB or more.	
		•		
		Sounder shall be measured after being		
6	Shock	applied shock (980m/s²) for each three		
		mutually perpendicular directions to each of 3 times by half sine wave.		
		•		
		Dropped naturally from 700mm height onto		
7	Drop Test	the surface of 10mm thick wooden board. 2		
	1	directions-upper and side of the part are to be		
		applied. The part shall be pushed with a force of 9.8N		
		for 10 ± 1 seconds behind the part.	After the test part shall meet	
8	Lead pull	Tor 10 ± 1 seconds beaming the part.	specifications without any	
			degradation in appearance and performance.	
	D	T	and performance.	
	Recommended			
9	temp. Profile for Reflow	Shown in Fig.1		
	Oven			
	O VOII			

Warranty: For a period of one year from date of manufcture under normal operations

DATE	08-12-11	SPECIFICATION	
PAGE	5/7	SPECIFICATION	

MODEL NAME: SMT7525

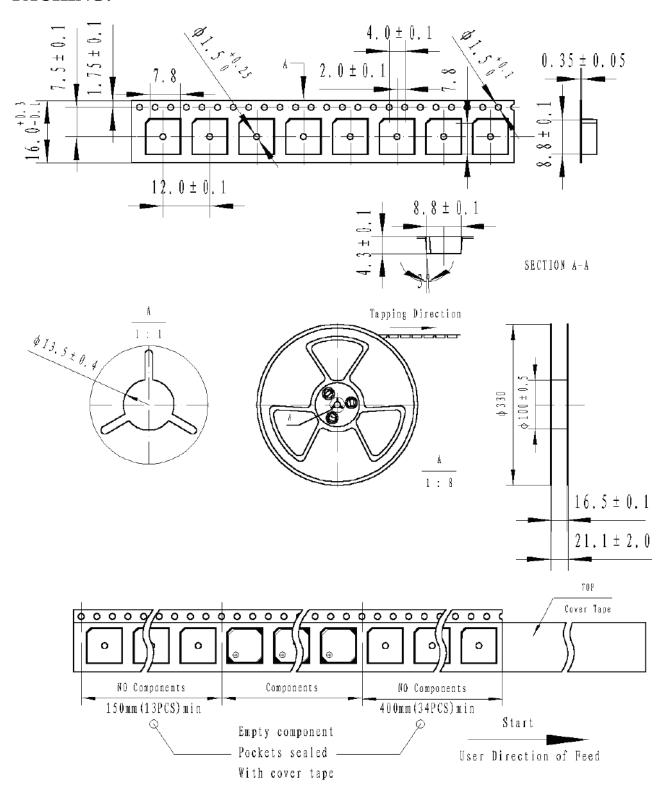
Recommended Temp. Profile for Reflow Oven (Fig.1)



Profile Feature	Pb-Free Assembly
Average ramp-up rate(T _L to Tp)	3°C/second max.
Preheat	
-Temperature Min.(Ts _{min})	150°C
-Temperature Min.(Ts _{max})	200℃
-Temperature Min.(ts)	60∼180 seconds
Ts _{max} to T _L	
-Ramp-up Rate	3°C/second max.
Time maintained above:	
- Temperature(T _L)	217℃
-Time(T _L)	60∼150 seconds
Peak temperature(Tp)	250°C+0/-5°C
Time within 5°C of actual Peak temperature (tp)	6 seconds max.
Ramp-down Rate	6°C/second max.
Time 25°C to Peak Temperature	8 minutes max.

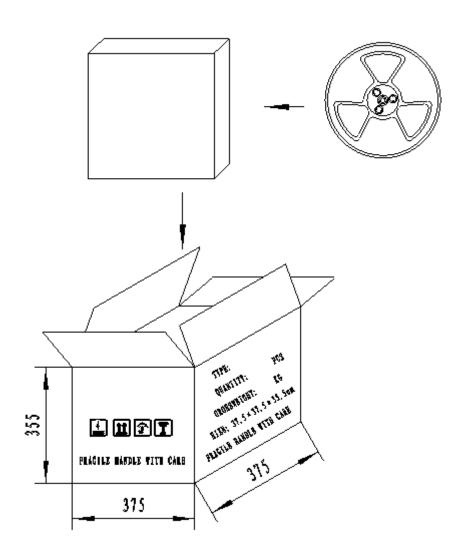
DATE	08-12-11	SPECIFICATION	
PAGE	6/7	SPECIFICATION	
	_	MODEL NAME: SM	<i>IT7525</i>

PACKING:



DATE	08-12-11	SPECIFICATION	
PAGE	7/7	SPECIFICATION	
		MODEL NAME: SM	NT7525

PACKING:



NOTES:

- 1.1000 PCS per box
- 2.Total 10 boxes per carton
- 3.Total 10000 PCS carton