SPECIFICATION

Customer	:						
Applied To	:						
Product Name	: :	Dynam	nic Speaker				
Model Name	:	VS35x	16R4F850P	1			
Drawing No.	:	VS202	21129011				
Signature of Appronal							
Signature of Voise							
Approved by	Che	ckde by	Issued by	Date			



Address:No 96 Mogao Dongqian Lake Industial Area ningbo, China, Tel:0086-0574-87773030; Fax:0086-0574-87471600 P.C.315121 http://www.nbvoise.com Email:sales@nbvoise.com

Specification for Dynamic Speaker	Page	2/8
	Revision No.	1.0
Model No. : VS35x16R4F850P1	Drawing No.	VS20221129011

CONTENTS

- 1. Scope
- 2. General
- 3. Electrical and Acoustic Characteristics.
- 4. Reliability Test
- 5. Measurement Block Diagram & Response curve
- 6. Dimensions
- 7. Packing
- 8. Revision

Specification for Dynamic Speaker	Page	3/8
	Revision No.	1.0
Model No. : VS35x16R4F850P1	Drawing No.	VS20221129011

1. Scope

This specification is applied to the dynamic speaker which is used all of the electrical acoustic product.

- -- compact, rich sound
- -- applications: mobile phone, PDA, notebook computer, etc. ..

2. General

2.1 Out-Diameter : 35x16 mm
2.2 Height : 5.3 mm
2.3 Weight : 2.6 g
2.4 Operating Temperature range:

-20~+60 ℃ without loss of function

2.5 Store Temperature range:

-30~+70 °C without loss of function

3. Electrical and Acoustic Characteristics.

Test condition : 15 ~ 35 $^{\circ}$ C, 25% ~ 85% RH, 860~1060 mbar

No	Items	Specification		
1	Impedance	4 Ω ± 15% (1Vrms at 2KHz)		
2	Sound Pressure Level	88 dB ± 3dB (at 0.1m/0.1w at 0.8,1.0,1.5,2.0kHz Average)		
3	Resonance Frequency	850 Hz ± 20% at 1Vrms		
4	Frequency Range	f0~20KHz		
5	Input Power	Rated 1 W / Max. 2 W		
6	Distortion	<10% Max. at 2kHz 2W		
7	Buzz and Rattle	Should not be audible buzzes,rattles when the 2V sine wave signal swept at frequency range.		
8	Polarity	When supplied plus D.C. voltage to (+) terminal, the cone diaphragm must move to forward.		

Specification for Dynamic Speaker	Page	4/8
	Revision No.	1.0
Model No. : VS35x16R4F850P1	Drawing No.	VS20221129011

4. Reliability Test

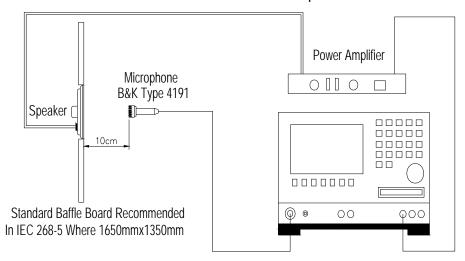
After test(1~7item), the speaker S.P.L . difference shall be within ±3dB, and the appearance not exist any change to be harmful to normal operation (e.g. cracks,rusts,damages and especially distortion).

No	Items	Specification
1	High Temperature Test	After being placed in a chamber with +70±3 °C for 100 hours and then being placed in natural condition for 1 hour, speaker shall be measured.
2	Low Temperature Test	After being placed in a chamber with -30±3 °C for 100 hours and then being placed in natural condition for 1 hour, speaker shall be measured.
3	Humidity Test	After being placed in a chamber with 85 to 90%R.H. at +40±2 °C for 100 hours and then being placed in natural condition for 1 hour, speaker shall be measured.
4	Thermal Shock Test	After being placed in a chamber at +60°C for 2 hour, then speaker shall be placed in a chamber at -20°C for 2 hour(1 cycle is the below diagram). After 4 above cycles, speaker shall be measured after being placed in natural condition for 10 Sec +60°C -20°C 1 cycle
5	Vibration Test	After being applied vibration of amplitude of 1.5mm with 10 to55Hz band of vibration frequency to each of 3 perpendicular directions for 2 hour, then placed in natural condition for 1 hour, speaker shall be measured.
6	Drop Test	The speaker when mounted in the jig which weight 85g~100g, shall with stand 5 times random drops from a height of 1.0 meter to a concrete floor faced with 5mm thick hard wood board.and be nothing mechanical damage.
7	Load test	After being applied loading white noise with input power 1W(2Vrms.) for 100 hours, then placed in natural condition for 1 hour, speaker shall be measured.
8	Insulation test	When they are measured with DC 100V the insulation resistance between v.c. terminal and frame must be more than 1 $\mbox{M}\Omega$

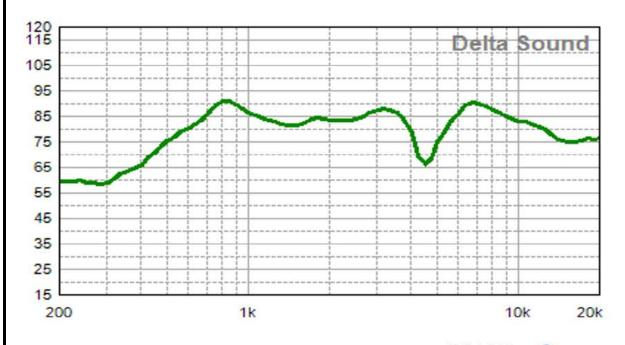
Specification for Dynamic Speaker	Page	5/8
	Revision No.	1.0
Model No. : VS35x16R4F850P1	Drawing No.	VS20221129011

5. Measurement Block Diagram & Response curve

Standard test condition of speaker



Audio Analyzer B&K Type 3560B-030



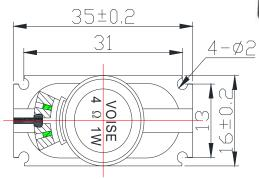
Brüel & Kjær -

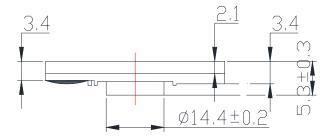
Specification for Dynamic Speaker	Page	6/8
	Revision No.	1.0
Model No. : VS35x16R4F850P1	Drawing No.	VS20221129011

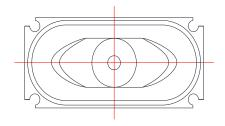
6. Dimensions









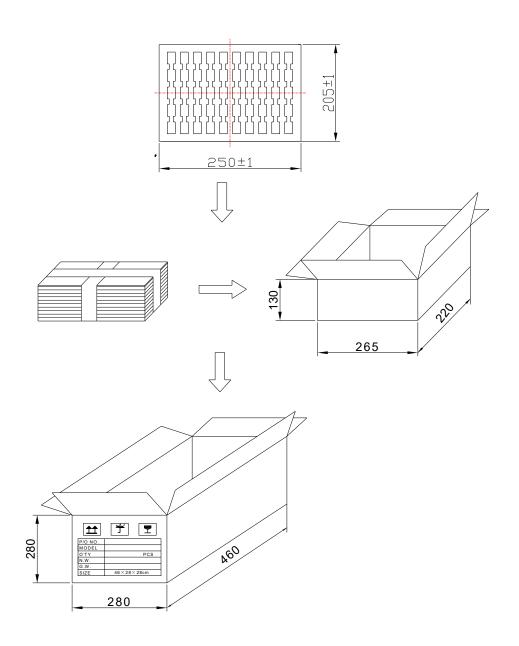


7	Yoke	1	SPCC	
6	Terminal	1	Ероху	
5	V-coil	1	Paper+Cu	
4	Plate	1	SPCC	
3	Magnet	1	Nd-Fe-B	
2	Diaphragm	1	Cloth	
1	Frame	1	SPCC	
No.	Part Name	Q'ty	Material	Remarks

Specification for Dynamic Speaker	Page	7/8
	Revision No.	1.0
Model No. : VS35x16R4F850P1	Drawing No.	VS20221129011

7. Packing

A Customer Specification



50 pcs per tray 20 trays for unit Total:2000 pcs per carton Size:46×28×28cm

Specification for Dynamic Speaker Page 8/8						
Revision No. 1.0						
Drawing No. VOZOZZ11Z						29011
8. Revision						
Rev. No.	DATE	PAGE	DESCRIPTIO	N		вом
1.0	2022-11-29		Primary			

Page

8/8