

SPECIFICATION FOR APPRONAL

Customer	•
Custonici	

Product Name : Magnetic Buzzer

Model Name: VSM0955V1F27R5

Drawing No. : VS20220729011

Signature of Voise

Approved by	Checkde by	Issued by	Date



Address:No 96 Mogao Dongqian Lake Industial Area ningbo, China, Tel:0086-0574-87773030; Fax:0086-0574-87471600 P.C.315121 http://www.nbvoise.com Email:sales@nbvoise.com



Specification for Magnetic Buzzer	Page	2/7
·	Revision No.	1.0
Model No.: VSM0955V1F27R5	Drawing No.	VS20220729011

Table of contents

- 1. Revision
- 2. Scope
- 3. General Characteristics
- 4. Electrical and Acoustic Characteristics.
- 5. Reliability Test
- 6. Measurement Method & Frequency Response curve
- 7.Dimensions
- 8. Packing

1. Revision

Rev.No.	Date	Page	Description of Revision
1.0	2022/7/29		Preliminary
		_	



Specification for Magnetic Buzzer	Page	3/7
	Revision No.	1.0
Model No.: VSM0955V1F27R5	Drawing No.	VS20220729011

2. Scope

This product specification is applied to the Magnetic Buzzer in alarm systems. Please contact us when using this product for any other applications than described in the above.

3. General Characteristics

3.1 Out-Diameter : 9 mm
 3.2 Height : 5.5 mm
 3.3 Weight : 1 g

3.4 Operating Temperature : -20~+70°C without loss of function
3.5 Store Temperature : -30~+80°C without loss of function

4. Electrical and Acoustic Characteristics.

Test condition :15 ~ 35 °C Temp., 25% ~ 75% RH,86~106 kPa Refer to IEC60268-1

No	Items	Specification
1	Rated Voltage	1.5V
2	Working Voltage	1-3V
3	Max Rated Current	70mA/1.5V
4	Min Sound Preesure Level	75dB/1.5V/2731Hz/10cm
5	Resonant Frequency	2731Hz
6	Coil resistance	5.5±1.2Ω
7	Coil Impedance	16Ω
8	Housing Material	PBT
9	Color	Black



Specification for Magnetic Buzzer	Page	4/7
	Revision No.	1.0
Model No.: VSM0955V1F27R5	Drawing No.	VS20220729011

5. Reliability Test

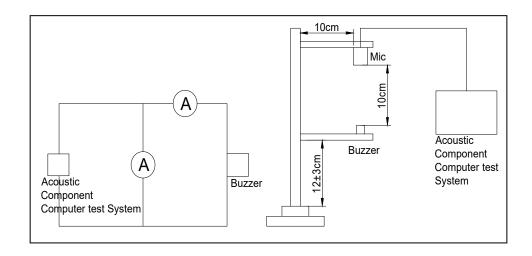
After test(1~7item), the buzzer S.P.L . difference shall be within ±8dB, and the appearance not exist any change to be harmful to normal operation

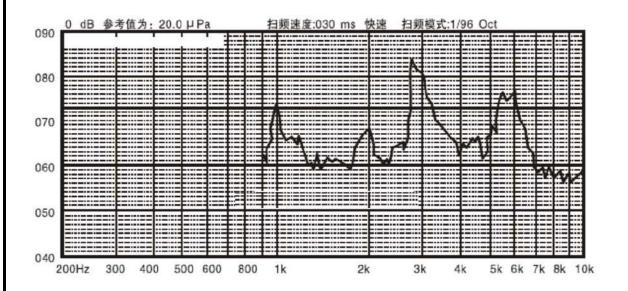
No	Items	Specification
1	High Temp.Test	After being woked in a chamber with +60±2 $^{\circ}$ C for 96h and then being placed in natural condition for 2h, and then check.
2	Low Temp.Test	First being worked in a chamber with -30±2 $^{\circ}$ C for 96h and then being placed in natural condtion for 2h, and then check.
3	Humidity Test	After being placed in a chamber with 90 to 95%R.H. at +30±2 ℃ for 100 h and then being placed in natural condition for 2h ,and then check.
4	Thermal Shock Test	After being worked in a chamber at +70±2 ℃ for 1 hour, then sounder shall be placed in a chamber at -30±2 ℃ for 1 hour(1 cycle is the below diagram). The test duration is for 10 cycle.after being placed in natural condition for 1 hour.and then check.
5	Vibration Test	Being applied vibration of amplitude of 1.5mm with 10-30Hz band of vibration frequency,X.Y.Z.3 direction.2 hours each, total 6 hours.
6	Drop Test	Free drop fram 1.0 meter height to a board 20mm thick hard wood board. and be nothing mechanical damage. tatol 6 times.
7	Solderability	Lead terminals are immersed in rosin for 5 seconds and then immersed in solder bath of +260±5℃ for 3± seconds.
8	Terminal Strength Pulling	The force 10 seconds of 9.8N is applied go each terminal in axial direction.



Specification for Magnetic Buzzer	Page	5/7
	Revision No.	1.0
Model No.: VSM0955V1F27R5	Drawing No.	VS20220729011

6. Measurement Method & Frequency Response curve





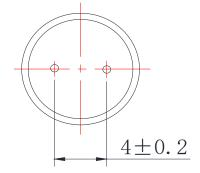


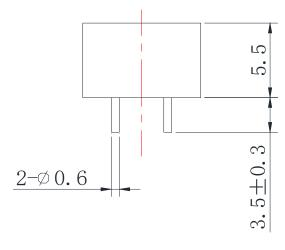
Specification for Magnetic Buzzer	Page	6/7
	Revision No.	1.0
Model No.: VSM0955V1F27R5	Drawing No.	VS20220729011

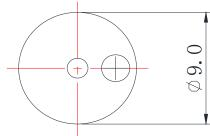
7. Dimensions











FIRST ANGLE PROJECTION





UNIT : mm
Tolerance : ±0.2



	Fax:008	86-0574-874716
Specification for Magnetic Buzzer	Page	7/7
Model No.: VSM0955V1F27R5	Revision No.	1.0
8. Packing	Drawing No.	VS20220729
Markin	ng Label: 955V1F27R5	
A B		
T ANGLE PROJECTION	UNIT	: mm

: ±0.2

Tolerance